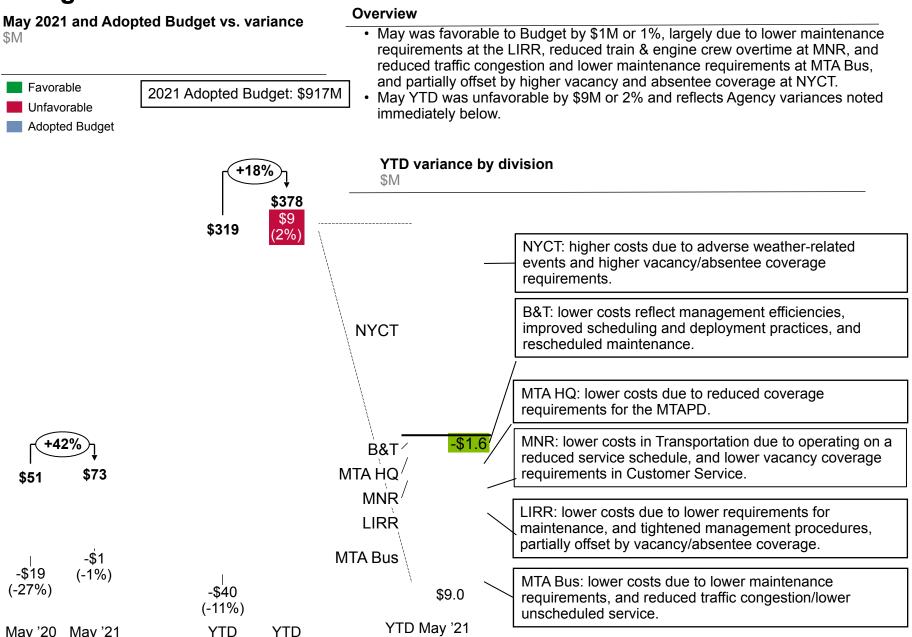
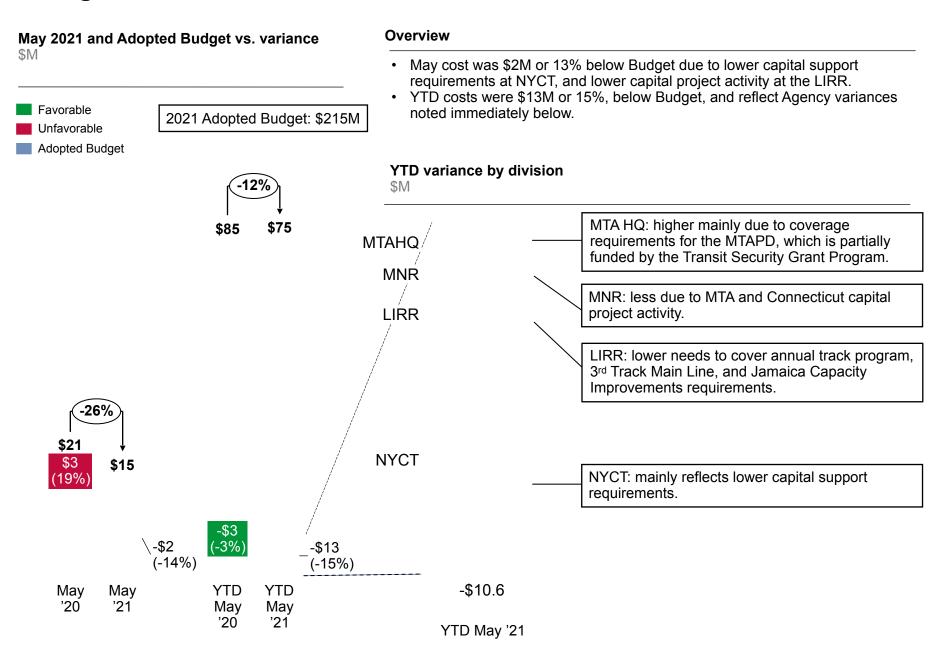
## All Agencies – Non-Reimbursable Overtime Variance



May '20 May '21

May '20 May '21


## All Agencies – Reimbursable Overtime Variance



## All Agencies – Total Overtime Variance

## Overview

May 2021 and Adopted Budget vs. variance \$M



- YTD May costs were \$4M below Budget.
- Major drivers of the unfavorable non-reimbursable YTD variance include higher-thanexpected weather-related events and higher vacancy/absentee coverage requirements at NYCT, partially offset by lower maintenance requirements, and reduced traffic congestion/lower unscheduled service at MTA Bus; lower requirements for maintenance, and tightened management procedures at the LIRR; revised T&E crew requirements at MNR; revised MTAPD deployment assumptions at MTA HQ; and managerial efficiencies and rescheduled maintenance at B&T.
- The favorable reimbursable YTD variance results from lower capital support at NYCT; less capital project activity at the LIRR and MNR; partially offset by higher coverage requirements for MTAPD at MTA HQ.



