

Diversity Committee Meeting

February 2020

Committee Members

- R. Herman, Chair
- S. Metzger, Vice Chair
- L. Lacewell
- H. Mihaltses
- N. Zuckerman

Diversity Committee Meeting

2 Broadway 20th Floor Board Room New York, NY 10004

Wednesday, 2/26/2020 9:00 - 9:30 AM ET

1. PUBLIC COMMENT PERIOD

2. APPROVAL OF MINUTES

June 2019 Diversity Committee Meeting Minutes - Page 3 September 2019 Diversity Committee Meeting Minutes - Page 10 December 2019 Diversity Committee Meeting Minutes - Page 19

- **3. 2020 DIVERSITY COMMITTEE WORK PLAN** 2020 Diversity Committee Work Plan - Page 25
- 4. EXECUTIVE SUMMARY Diversity Committee Executive Summary - Page 29
- 5. BUSINESS AND DIVERSITY INITIATIVES 2019 Business Diversity Initiatives - Page 47
- 6. DBE CERTIFICATION ACTIVITY REPORT DBE Cert Activity 2019 - Page 54
- **7. FOURTH QUARTER 2019 EEO ACTIVITIES** *EEO Activities 2019 4Q - Page 56*
- 8. SMALL BUSINESS DEVELOPMENT PROGRAM UPDATE SBDP Diversity Committee Presentation - Page 80
- 9. M/W/DBE AND SDVOB CONTRACT COMPLIANCE MWBE AND SDVOB Contract Compliance - Page 98
- **10. M/W/DBE AND SDVOB CAPITAL PROJECTS** CPOC - Page 124
- **11. FINANCIAL SERVICES** April 2019- Dec 2019 Underwriter Fees Chart - Page 126
- **12. ASSET FUND MANAGERS** Asset Fund Managers - Page 128

MTA DIVERSITY COMMITTEE

Meeting Minutes 2 Broadway, 20th Floor New York, NY 10004 Monday, June 24, 2019 3:30 p.m.

Committee members present:

Rhonda Herman, Chair Susan Metzger, Vice Chair Haeda Mihaltses

The following Committee member was absent:

Neil Zuckerman

The following were also present:

Veronique "Ronnie" Hakim, MTA Managing Director Helene Fromm, MTA Chief of Staff Owen Monaghan, Chief of Police, MTA Police ("MTAPD") Alison MacGregor, Deputy General Counsel, MTA Legal Michael Garner, MTA Chief Diversity Officer, MTA Department of Diversity and Civil Rights ("DDCR") George Cleary, Deputy Chief Diversity Officer, Small Business Development Program ("SBDP"), DDCR Dr. Rosalyn Green, Acting Deputy Chief Diversity Officer, EEO and Title VI, DDCR Ray Burke, Acting Deputy Chief Diversity Officer, Contract Compliance, DDCR L. Danny Camacho, Assistant Deputy Chief Diversity Officer, Certification, DDCR Zenaida Rodriguez, Assistant Director, Business and Diversity Initiatives, DDCR Maria Amper, Assistant Deputy Chief Diversity Officer, Operations and Technological Support, DDCR George Llanos, Manager, Business and Diversity Initiatives, DDCR Patricia Lodge, Vice President, Human Resources ("HR"), NYCT Joel Andrews, Chief Officer, Office of Equal Employment Opportunity ("EEO"), NYCT Michael Collins, Assistant Vice President, NYC Transit Vernessa Moses, AVP, EEO and Title VI Compliance, NYCT Antonia Brown, Director, Recruitment and Internship, NYCT Michael Fyffe, Director, Diversity Management, MTA Long Island Rail Road ("LIRR") Shawn Moore, Vice President and Chief of Staff, Bridges and Tunnels (B&T) Page 1 of 7 MTA Diversity Committee Meeting Minutes, Monday, June 24, 2019 Paige Graves, General Counsel, MTA Bus Company ("MTA Bus")
Gwendolyn Harleston, Chief EEO Officer, MTA Bus
Jennifer Buchanan Director, Recruitment and Internship, MTA Bus
Patrick Isom, Manager, Financial Analysis, MTA Headquarters ("MTAHQ")
Christine Norman, Director Supplier Diversity, MTAHQ
Mayra Bell, Director, Diversity and EEO, Metro North Railroad ("MNR")
Anthony Gardner, Acting Senior Director, MNR
Yvonne Hill-Donald, HR Business Manager, MNR
Ouida Gaillard, Human Resources Business Partner, Talent Acquisition, MNR
Sheree Owens, Manager, MWBE Procurement, MNR
Rohan Jones, Specialist, MWBE Procurement, MNR
David Cannon, Vice President and Chief Procurement Officer, Capital Construction ("CC")
Melissa Jones, Assistant Director, Contract Diversity Compliance and Reporting, CC

Chair Herman introduced herself as the new chair and mentioned that it is her first Diversity Committee meeting. She also introduced Haeda Mihaltses as the new committee member.

Public Speakers

There were no public speakers.

Approval of Minutes

Upon a motion duly made and seconded, the Committee approved minutes of the meeting held on February 25, 2019.

2019 Diversity Committee Work Plan

Chair Herman asked if there were any changes to the Work Plan. Mr. Garner stated that there was one change to the work plan. The meeting that was originally scheduled for May was moved to June.

Upon a motion duly made and seconded, the Committee approved the changes made in the 2019 Diversity Committee Work Plan.

Executive Summary

Business and Diversity Initiatives

Ms. Rodriguez reported that DDCR hosted and participated in several industry-focused MWBE outreach events during the first quarter of 2019. She mentioned the MNR Skanska ECCO event, highlighting the Croton Harmon Phase II project that is currently valued at \$365 million and the 3rd Track Long Island Railroad project that is currently valued at \$1.6 billion and will evolve into a \$2.2 billion project. Each of these projects have a 30% MWBE and SDVOB goal attached. She stated that agency-wide staff will participate at the upcoming 2019 MWBE forum hosted by Governor Cuomo scheduled for later this year. She added that as a result of the outreach efforts, \$124 million in contracts were awarded to MWDBE and SDVOB certified firms.

Page 2 of 7 MTA Diversity Committee Meeting Minutes, Monday, June 24, 2019

Certification Activity Report

Mr. Camacho reported the DBE certification activities for the first quarter of 2019. He stated that 18 firms were certified in the first quarter, which is an increase from the same period in 2018. He also mentioned that DDCR will continue to host outreach events to attract more DBE firms.

Mr. Garner stated that June is Pride Month and mentioned that MTA is fully engaged in various activities including the Pride MetroCard's, Pride merchandise, and the Pride train. He also mentioned that MTA is having an upcoming event in conjunction with New York City Transit.

Entry Level Police Officer Recruitment Process

Chief Officer Monaghan discussed the MTAPD hiring process in response to a question that came out of the February Diversity meeting. MTAPD has a total of 783 sworn members in the ranks of police officer through chief and that hiring to address vacancies is a collaborative process between the MTA Police, Human Resources, and Legal department. He discussed in detail all the steps of the recruitment process, including an initial advertising recruitment campaign in career fairs, neighborhood events, and military installations. The position is also posted on the MTAPD website and placed in various media outlets. A written exam is conducted and those who passed will take a physical fitness test, selected randomly without any regard to protected characteristics. It is based on a randomized list of candidates for each physical fitness test generated by a PeopleSoft computer application that uses MTA and IT established algorithms. A panel composed of the MTAPD Applicant Investigation unit and a human resources representative conducts the interview followed by a background investigation. The selected applicant is then given a conditional offer until post-conditional tests such as polygraph testing, psychological evaluation, medical exam and background evaluation follow-up are completed. The final offer is made and the candidate is scheduled for being sworn-in and beginning the MTA Police Academy. This information is provided in the Committee book and contained in the videotape of this meeting.

Methodology in Determining Estimated Availability Analysis

Ms. MacGregor presented the methodology of MTA's estimated availability analysis and how utilization is calculated. MTA is required to complete a utilization analysis that identifies job categories that have an underutilization or concentration of minorities or women in relation to their availability in the labor market. She explained that underutilization is a situation where there are fewer females or minorities than expected, based on a two factor analysis. First, internal availability is identifying current employees that are promotable, transferable or trainable for future openings while external availability is looking at the percentage of women or minorities in the reasonable recruitment area using the US Census Bureau statistical data and the federal statistical standards system. Any job category where the workforce representation is less than 80 percent of the estimated availability for women or minorities is considered an area of underutilization. She also showed the diversity of MTA's job categories by listing some of the job titles in each category. This information is provided in the Committee book and contained in the videotape of this meeting.

Vice Chair Metzger asked if availability varies for the different agencies because the data is reflecting the location where they are likely to want to apply for our jobs. She gave the example of Metro North railroad where the entry level jobs tend to start at the far-out train yards, making those jobs attractive to people that live near those train yards and not as attractive to those people who live in Long Island or the city. Ms. MacGregor responded yes, part of their analysis is that availability in the area where MTA can reasonably recruit from is where people actually live. Chair Herman stated that even though

Page 3 of 7 MTA Diversity Committee Meeting Minutes, Monday, June 24, 2019

most of MTA positions are within the 14 counties, certain jobs that would start in Putnam county or far out could possibly be underrepresented because of the people who live there and those who would apply for the job. Ms. MacGregor responded that Putnam is one of the 14 counties. Chair Herman acknowledged that, stating that Putnam has a different demographic of applicants than NYC, and that although the entire reasonable recruiting area is the 14 counties, those who would actually apply would be different. Ms. MacGregor agreed. Vice Chair Metzger asked if she wanted to draw a footprint for a specific job for an agency, would it be different from that of another agency and Ms. MacGregor responded it may. Dr. Green responded that for local jobs there will be a big difference but for regional jobs, it will be similar.

Vice Chair Metzger also asked if we draw a lot of people from outside our 14 counties since we do service Connecticut. Ms. Bell responded that MNR does have several employees who work in the New Haven line from that area. Dr. Metzger asked if that demography was counted as well, citing the fact that NJ Transit is under contract with MNR to operate some lines and that many of those trains operating from Port Jervis are staffed mostly by employees who reside in NJ. Dr. Green responded that there's a 5% threshold that MTA looks at when deciding on a reasonable recruitment area and if it does not meet that threshold, it is not used as a reasonable recruitment area. She also mentioned that it could vary depending upon positions but currently MTA has determined consistent reasonable recruitment areas in the national and regional extents and in local areas, which will be more detailed and specific to the agencies.

First Quarter 2019 EEO Activities

Dr. Green stated that for this meeting she is going to take a closer look at female representation at the MTA and going forward she envisions providing a closer look at different groups in the future meetings. She presented slides that provide a big picture of the female representation at MTA. She mentioned that there are challenges in attracting female applicants in the skilled craft and service maintenance categories. Most of these positions are filled through the competitive civil service examination and male dominated occupations may not be the first choice of female applicants seeking employment. Other challenges include the lack of information and exposure to opportunities in transportation and the barrier that is created for shift work jobs since statistically females are responsible for family care giving.

Dr. Green also presented a video clip of stories that show that many women credit mentorship and encouragement as part of their success at MTA.

Dr. Green mentioned that Governor Cuomo's Executive Order 187 established a comprehensive statewide objective to promote diversity and inclusion throughout the New York state workforce. In alignment with this initiative, MTA has created an all-agency recruitment committee to increase diversity within MTA and to address underutilization. Dr. Green identified and explained each of the seven strategies identified by the committee to address underutilization. This information is provided in the Committee book and contained in the videotape of this meeting.

Dr. Green also discussed the Title VI and the Title VII complaint process. This information is provided in the Committee book and contained in the videotape of this meeting.

Dr. Green reported that MTA has consistently hired females and minorities at a higher percentage than the current workforce presence. MTA is meeting five of the eight goals for female workforce utilization and is currently expanding relationships with professional and minority organizations to increase female and minority applications in the recruitment pool.

Page 4 of 7 MTA Diversity Committee Meeting Minutes, Monday, June 24, 2019

Vice Chair Metzger commented how she likes the deep dive approach to the issue of women in the workforce and the issue on Title VI complaint process because it makes it much easier for a board member to understand what's happening rather than presenting all of the data on all of the issues. She suggested that being able to play the video that was shown for the public would be a great female recruiting tool.

SBDP Small Business Development Program Update

Mr. Garner reported that it's been 10 years since the State of New York enacted its state law to give the MTA the ability to create their small business program. Although the program expires December 31 of this year, it will be extended for another 10 years once the bill, which has already passed the House and the Senate, is signed by the Governor.

Mr. Cleary stated that over the last 10 years, SBDP has awarded 379 contracts totaling \$369 million. During the first 6 months of this year, 11 contracts were awarded totaling a little over \$14 million. There are 7 service disabled veteran firms in the program. Two firms were recently awarded contracts totaling \$800,000. The small business loan program over the last 10 years have issued 114 loans totaling \$16 million. The SBDP bond program have assisted firms in securing \$369 million in surety bonding. The program is currently achieving its goals.

Mr. Garner mentioned that the SBDP advertising campaign on the subway cars have received a lot of positive feedback and comments. The reason for this campaign is to recruit more firms into the small business mentoring program.

M/W/DBE and SDVOB Contract Compliance Report

Mr. Burke reported that the MTA's overall MWBE goal is 30%. He said 15% MWBE participation was achieved in contract awards, and 27% was achieved in contract payments during the state fiscal year 2019. Mr. Burke also reported that MTA's overall SDVOB goal is 6%. For the same period, he said that 4% SDVOB participation was achieved in contract awards, and 3% was achieved in payments made on ongoing contracts for the same period.

Mr. Burke said that 24% DBE participation was achieved in contract awards, and 23% was achieved in payments in ongoing contracts for the first half of 2019 Federal Fiscal year.

Mr. Burke mentioned that DDCR is currently monitoring about 1,800 contracts with goals, which is an increase from the previous years. In 2018, DDCR conducted 665 site visits and for 2019, from January to March, 165 visits were conducted averaging 55 monthly site visits, exceeding the 50 visits per month goal. In 2018, DDCR closed 121 contracts and for January to March of 2019, 37 contracts, averaging 12 contracts closed per month.

Mr. Burke stated that the WBE and SDVOB contract goals are not being met due to a lack of certified WBEs in certain trades and projects with specialized equipment and requirements which resulted in reduced or waived goals. He also mentioned that there are less than 100 certified SDVOBs in our region. As a strategy for improvement, DDCR will expand relationships with and actively recruit various women, veteran and ethnic trade group and associations to identify best practices in the minority community.

Mr. Garner reported that out of 96 state agencies and authorities, the MTA had a \$400,000 threshold and the rest a \$200,000 threshold. This year MTA's threshold is increased to \$1 million while the rest of the agencies are going to increase their threshold to \$400,000.

Page 5 of 7 MTA Diversity Committee Meeting Minutes, Monday, June 24, 2019

Ms. Norman recognized the New York City Transit Procurement department for leading in discretionary procurement awards by performing the highest level of MWBE and small business concerns awards averaging approximately \$32.8 million a year and totaling \$230 million in discretionary contracts with MWBEs from 2012 to 2018. She thanked Steve Plochochi, Senior Vice President of Procurements and Supply Chain for NYCT. She also recognized the MTA Headquarters for discretionary awards to MWBEs for IT consultancy. The information technology and consulting discretionary contract was designed to provide NYS certified MWBEs the opportunity to work directly with MTA as the prime contractors. These contracts are currently supporting the consolidated MTA IT department's ability to retain MWBEs as project consultants and supplement in-house staff for critical projects. To date, they have awarded over 500 purchase orders totaling \$81 million. She thanked the MTA IT group, Reggie Matela, Acting Director of Procurement and David Ross, Chief Procurement Officer

Capital Projects

Mr. Burke reported that for the first half of the Federal Fiscal year 2019, the DBE goal was 18%, and 20% DBE was the achievement in awards for federally funded capital projects. Payments on ongoing contracts achieved a 27% DBE participation. For state-funded capital projects, the goal is 15% and 14% of the MBE participation goal was achieved in contract awards, and 12% participation in payments made on ongoing contracts. In regards to WBEs with the goal of 15%, 8% was achieved in awards and 9% in payments. Mr. Burke also reported 3% SDVOB participation in awards, and about 1% participation in payments on ongoing contracts.

Legal Fees

Mr. Garner reported that in 2017 when MTA started looking at MWBE participation on legal fees, it was at 4%. In 2018, it was increased to 8%. Currently, the participation is at 15%. Although there's been growth, the growth has evolved with non-ethnic WBE law firms. A strategy to include ethnic minority-owned law firms is to bring them back and reintroduce them to the operating agencies so growth can be balanced and consistent.

Financial Services

Mr. Isom provided an update on financial services. For the reporting period, MTA has achieved 14% MBE participation, 13% for WBE, and 6% for SDVOB participation. A total of 27 % underwriting fees were paid to MWBE certified firms.

Mr. Isom stated that the fees paid is a representation of how we issue bonds and right now, because of the financial plan, we have issued bonds at a different method. MTA is issuing more competitive transactions as opposed to negotiated bonds, and the fees that are being reported are mostly from the negotiated bond issuance. As a strategy to increase participation, MTA is trying to find opportunities for negotiated bond transactions where only certified MWBE and SDVOB firms will participate. He also stated that as of June 2019, MTA has already implemented this strategy which is a joint venture MBE team of the Williams Capital Group and the PNC Capital. He mentioned that the statistics of this transaction will be discussed in the September 2019 Diversity Committee meeting.

Mr. Garner stated that the Finance Department has the highest minority and women SDVOB percentages of any other operation in the organization.

Page 6 of 7 MTA Diversity Committee Meeting Minutes, Monday, June 24, 2019

Asset Fund Managers

Mr. Garner reported that of the total assets, MWBEs manage \$1.2 billion in assets as of March 31, 2019. It is the highest number in the State of New York out of the 96 state agencies and authorities.

ADA Policy Statement and Sexual and Other Discriminatory Harassment Policy

Dr. Green stated that the updated Americans with Disabilities Act Policy Statement can be found on page 44 of the Diversity Committee book and the updated Sexual and Other Discriminatory Harassment policy is included on page 146. These policies were signed and become effective April 2019.

Mr. Garner wanted to personally thank all the DDCR staff, all the MWBE liaisons, and EEO Officers for getting the job done under challenging circumstances.

Chair Herman said thank you and that the report was very helpful for her first committee meeting. She's asking for each agency to include the information on persons with disabilities in the workforce and a breakdown of external complaints by category for the next meeting.

<u>Adjournment</u>

Chair Herman concluded the meeting, and upon a motion duly made and seconded, the meeting was adjourned.

Respectfully submitted, Maria Amper Assistant Deputy Chief Diversity Officer Department of Diversity and Civil Rights

Page 7 of 7 MTA Diversity Committee Meeting Minutes, Monday, June 24, 2019

MTA DIVERSITY COMMITTEE

Meeting Minutes 2 Broadway, 20th Floor New York, NY 10004 Monday, September 23, 2019 3:30 p.m.

Committee members present:

Rhonda Herman, Chair Linda Lacewell Neil Zuckerman

The following Committee members were absent:

Susan Metzger, Vice Chair Haeda Mihaltses

The following are the Public Speakers:

Dr. Vincent Boudreau, President, City College of New York Kieran Spillane, Project Manager, Second Avenue Subway Project Judy Sanchez, Former Summer Intern, Second Avenue Subway Project Flavia Beppler, Staff Member, Second Avenue Subway Project

The following were also present:

Patrick Foye, MTA Chairman Veronique "Ronnie" Hakim, MTA Managing Director Robert Linn, MTA Board Member Helene Fromm, MTA Chief of Staff Michael Garner, MTA Chief Diversity Officer, MTA Department of Diversity and Civil Rights ("DDCR") George Cleary, Deputy Chief Diversity Officer, Small Business Development Program ("SBDP"), DDCR Dr. Rosalyn Green, Acting Deputy Chief Diversity Officer, EEO and Title VI, DDCR Ray Burke, Acting Deputy Chief Diversity Officer, Contract Compliance, DDCR L. Danny Camacho, Assistant Deputy Chief Diversity Officer, Certification, DDCR Zenaida Rodriguez, Assistant Director, Business and Diversity Initiatives, DDCR Maria Amper, Assistant Deputy Chief Diversity Officer, Operations and Technological Support, DDCR Regina Oliver, Manager, DBE Certification, DDCR Nadara Wade, Manager, Title VI Compliance, DDCR Page 1 of 9 MTA Diversity Committee Meeting Minutes, Monday, September 23, 2019 George Llanos, Manager, Business and Diversity Initiatives, DDCR Ryan Miller, Detective, MTA Police Tim Baker, Assistant Vice President, Strategic Initiatives, MTA Bridges and Tunnels Christopher Bennett, Manager, MWBE Procurement, MTA Bridges and Tunnels Patricia Lodge, Vice President, Human Resources ("HR"), NYCT Joel Andrews, Chief Officer, Office of Equal Employment Opportunity ("EEO"), NYCT Vernessa Moses, AVP, EEO and Title VI Compliance, NYCT Michael Collins, Assistant Vice President, NYCT Antonia Brown, Director, Recruitment and Internship, NYCT Michael Fyffe, Director, Diversity Management, MTA Long Island Rail Road ("LIRR") Shawn Moore, Chief Administrative Officer, Capital Construction ("MTACC") Melissa Jones, Assistant Director, Contract Diversity Compliance and Reporting, MTACC David Cannon, Vice President and Chief Procurement Officer, MTACC Joseph O'Donnell, Director of Public Affairs, MTACC Paige Graves, General Counsel, MTA Bus Company ("MTA Bus") Gwendolyn Harleston, Chief EEO Officer, MTA Bus Jennifer Buchanan Director, Recruitment and Internship, MTA Bus Patrick Isom, Manager, Financial Analysis, MTA Headquarters ("MTAHQ") Christine Norman, Director Supplier Diversity, MTAHQ Mayra Bell, Director, Diversity and EEO, Metro North Railroad ("MNR") Anthony Gardner, Acting Chief Procurement Officer, MNR Yvonne Hill-Donald, HR Business Manager, MNR Ouida Gaillard, Human Resources Business Partner, Talent Acquisition, MNR Sheree Owens, Manager, MWBE Procurement, MNR Lisa Daglian, Executive Director, PCAC

Chair Herman introduced herself as the chair of the Diversity Committee and acknowledged the presence of the MTA Chairman Patrick Foye. She also introduced Linda Lacewell as the new committee member.

Public Speakers

There were four speakers in the public comments portion of the meeting: Dr. Vincent Boudreau, Kieran Spillane, Judy Sanchez, and Flavia Beppler.

Dr. Boudreau, President of the City College of New York, emphasized the importance of City College's relationship with MTA, particularly with their participation on the Second Avenue Paid Internship Program, which is now on the third year. The program gives an opportunity for students, who are not used to being inside of a project, to work side by side with professionals in a setting in which their work will be reflected in the future of the city. The mentoring that the interns get through MTA and from being able to work side by side with professional subcontractors is irreplaceable. Dr. Boudreau also stated that City College so highly values the benefits and importance of paid internships, they no longer allow students to participate in unpaid internships.

Page 2 of 9 MTA Diversity Committee Meeting Minutes, Monday, September 23, 2019

Mr. Spillane, Project Manager of the Second Avenue Subway Phase 2 Project Partnership explained in detail the process of selecting the candidates for the paid internship summer program. He then introduced the next two speakers, former interns who were present to share their experiences in the program.

Ms. Sanchez, a former summer intern at the Second Avenue Subway Project, shared how the internship program was a fulfilling and productive opportunity for her as an architecture student. Aside from the advantage of learning architecture and science from the program, she was able to receive valuable mentoring from the professionals she worked with. She also cited the benefit of being able connect to and understand the community members.

Ms. Beppler, a former summer intern and now a permanent staff member of the Second Avenue Subway Project, emphasized the value of hard work as she discussed how she started as a project intern, and was later hired as an engineering specialist in the project which is going to affect 300,000 people per day.

Ms. Lacewell asked how many students are in the Second Avenue Subway Internship program. Mr. Garner replied there were only 9 students in this year's program due to conflicting class schedules. For next year's program, which kicks off in January, MTA has budget for up to 14 students. Mr. Garner also stated that the goal is to make sure that the students who are employed in the program are reflective of where the project is located, Spanish or East Harlem.

Chair Herman thanked the public speakers for sharing their success stories with the Second Avenue Subway Project Internship Program.

Approval of Minutes

The approval of the minutes of the Diversity Committee meeting held on June 24, 2019 has been deferred until the next meeting in December due to lack of quorum.

2019 Diversity Committee Work Plan

Chair Herman inquired if there were any changes to the 2019 Work Plan. Mr. Garner stated that there were no updates.

Chair Herman also asked if there are any comments from committee member Ms. Lacewell. Ms. Lacewell responded, saying she was glad Chairman Foye was present, as she wanted to reiterate a point that she previously made regarding the tremendous strides on the MWBE side of the equation and that it is now time to devote a lot of resources to the diversity of MTA's workforce. Chairman Foye responded by thanking Mr. Garner and his team as they approach the Governor's 30% goal on procurements. He also agreed that the workforce will be the next challenge.

Executive Summary

Business and Diversity Initiatives

Ms. Rodriguez reported that DDCR participated in several events during the second quarter of the calendar year which included hosting the DBE certification sessions in-house, and noted that staff would be attending the upcoming 9th Annual New York State MWBE Forum Hosted by Governor Cuomo in Albany, New York. Additionally, DDCR would be hosting the MWBE Legal Services

Page 3 of 9 MTA Diversity Committee Meeting Minutes, Monday, September 23, 2019

Orientation Forum which specifically aims to promote opportunities for New York State certified law firms that were pre-selected to benefit from a discretionary increase of assignments. Mr. Garner cited that in 2017 when board members initially asked for this data, MTA was paying an average of 4% to New York State certified MWBE law firms. In 2018 this was increased to 8%, and during the first quarter of the current state fiscal year it has increased to 18%. He mentioned that he is optimistic that the agencies will achieve Governor Cuomo's 30% MWBE payments to state-certified law firms. He also added that 28 certified law firms were invited to the upcoming Legal Services event to better integrate these firms into the business practices at each of the operating agencies.

Certification Activity Report

Mr. Camacho reported that for the second quarter of 2019, 25 new DBE certification applications were received in comparison to the 20 new applications received last year during the same period. Further, 22 firms were certified in the second quarter of 2019, which is a 100% increase from the same period in 2018. He gave credit to DDCR's outreach efforts in getting more firms to apply for DBE certification.

First and Second Quarter 2019 EEO Activities

Mr. Sang provided an update on 1st and 2nd quarter EEO activities stating that the MTA's overall workforce is currently comprised of 74,383 employees, of which 18% are women, 69% are minorities, 3% are veterans, and 0.2% are employees who self-identified as persons with disabilities. With regards to new hires, women and minorities were hired at a higher percentage than their current workforce representations. The percentage of women and minorities in the workforce has remained constant in comparison to the same period in 2018.

In response to Chair Herman's request at the last diversity committee meeting, Dr. Green presented an overview on MTA employees with disabilities. Stating that many employees with a disability are sometimes uncomfortable with disclosing that information, she referred to 2018 Department of Labor statistics that indicate that 19.1% of the US workforce are people with disabilities. Using the overall MTA workforce figure of about 74,000 employees provided by Mr. Sang, approximately 14,000 MTA employees possess some type of disability. Dr. Green cited a Harvard review article that indicated during a recent survey that 30% of the professional workforce would qualify under the definition of employees with disabilities but that of the 74,000 MTA agency wide employees, only 269 voluntarily disclosed as employees with disabilities. She further stated that most people will self-disclose only when there's a need to self- disclose, usually when there is a request for some type of accommodation for that disability. She explained that when looking at disabilities in the workplace, some are invisible such as hearing loss, sleeping disorders, arthritis, and depression, and sometimes visible. The MTA has simplified the process of employees voluntarily disclosing if they have disabilities and has requested twice in the last 12 months for voluntarily disclosing disabilities. The FTA also has a legal requirement to provide a form for employees that have disabilities and need accommodation.

Dr. Green stated that by MTA partnering with community and government groups to identify best practices to improve outreach and access to individuals with disabilities, the Agency is actively developing and implementing strategies for recruiting, hiring, and retaining employees with different disabilities. During the first two quarters, MTA participated in at least 16 activities and events targeting individuals with disabilities. Among these is the People with Disabilities Project in collaboration with the Port Authority and partnership with the New York University Rusk Business Advisory Committee, which helps individuals with disabilities find employment in a competitive marketplace.

Page 4 of 9 MTA Diversity Committee Meeting Minutes, Monday, September 23, 2019

Agency Strategies to Address Utilization

Each MTA agency president or designee reaffirmed their commitment to EEO and diversity in their slide presentations. They outlined their respective agency or department's efforts to keep employees informed of their EEO rights, mid-year key accomplishments in terms of giving opportunities to the underrepresented groups, and their strategies to address underutilization in the workforce. This information is provided in the Committee book and contained in the videotape of this meeting. The following is a summary of what was stated at the meeting.

MTA Headquarters ("MTAHQ")

Dr. Green reported some of MTA's efforts to improve utilization in the workforce. She mentioned MTA's partnership with New York University Rusk Business Advisory Committee to administer a program that helps individuals with disabilities find employment in the competitive marketplace. The meetings that the advisory committee provide give opportunities for job-ready candidates to meet and network with potential employers and build relationships that lead to job interviews, internships, advice and information, and mentoring opportunities. To promote cultural diversity, HQ has coordinated several events to engage the MTA workforce. She stated that the MTA HQ is working across agencies to coordinate internal efforts and strengthen internal relationships as they continue to address ongoing areas of underutilization, ensure awareness of and adherence to existing and expanded laws pertaining to nondiscrimination protections, and identify strategies to attract and retain a high caliber diverse workforce.

Capital Construction ("CC")

Dr. Green spoke on behalf of Mr. Lieber. She mentioned that Mr. Lieber is a top champion when it comes to diversity. He has stressed the importance of diversity in all executive meetings and it was the first time that the agency hired an EEO Officer in 2018. Mr. Lieber has mandated diversity training for all employees which included "Diversity Dialogues", and supported email notifications to be sent out reminding the staff that CC is an equal employee opportunity agency and that diversity is valued, and discrimination is not tolerated in the workforce. CC's success include diverse hiring and promotions within the past year, and a "Respect in the Workplace" card for all employees to abide by. Additional efforts were made to ensure that all employees were informed of the EEO officer and made to feel comfortable approaching her. She also indicated that CC has reached out to their community partners to ensure that people are comfortable with, aware of, and understand the agency's commitments to diversity where projects are situated.

Mr. O'Donnell presented a video that showed some of the CC's outreach efforts and community partnerships. The agency partnership with the Building and Construction Trades Council of Greater New York has outreach efforts that offer job and apprenticeship program information to East Harlem residents on the Second Avenue Subway Phase 2 Project. He stated that over 400 individuals attended the job information program event spotlighted in the video. Of the 400, 154 individuals were contacted to come back for an information and training session, from the 154, 50 were asked to return for an actual interview, 7 people then passed the test and were accepted into the apprenticeship program and one is already working.

Another initiative is the partnership with PS 96 in East Harlem where the construction of the Second Avenue Subway turns into a learning experience for students from kindergarten to 8th grade, bringing Science, Technology, Arts, Engineering and Math into their curriculum in a real hands-on way.

Page 5 of 9 MTA Diversity Committee Meeting Minutes, Monday, September 23, 2019

Metro North Railroad ("MNR")

Ms. Bell emphasized that MNR's core values include creating strategies to attract and retain a more diverse workforce, including women and minorities. To keep employees informed of their EEO rights, in-person trainings are conducted and policies are distributed. As an accomplishment, MNR has focused a lot on the recruitment of women in the professional ranks, especially female engineers. The Lunch and Learn series was conducted for women engineers to educate and mentor younger colleagues, address career progression issues, and outline different career paths. The agency also facilitated diversity events that targeted women and minorities. Looking forward the agency will continue to work with MTAHQ to focus on, and develop strategies for recruiting women and minorities.

Ms. Lacewell shared a possible strategy for recruiting a diverse workforce. She stated that a company in Australia broke down and identified the skill set that they would be able to train to do the job instead of advertising the job title and they were extremely successful.

Long Island Rail Road ("LIRR")

Mr. Fyffe, speaking on behalf of President Eng, addressed the agency's efforts to increase representation of women, minorities, veterans and persons with disabilities. Diversity is the agency's key corporate strategy behind the way they do business. The LIRR continuously strives to build a diverse workforce and ensure that all employees and applicants are given an equal opportunity for employment. Every effort has been made to attract, develop and retain a workforce profile that reflects the diversity of the region's labor pool. The agency also operates without regard to race, color, or national origin in accordance with Title VI and the Civil Rights Act 1964.

LIRR presented three diversity cultural events through May 2019 to enhance diversity awareness and promote respect and an inclusive work environment. Over 100 managers and supervisors received diversity and EEO training. Human Resource staff members attended career fairs in six colleges with diverse student bodies. LIRR also collaborated with the MTA Director of All-Agency Veterans Recruiting and Staff Initiatives to distribute job postings to service members and military liaisons. LIRR staff also attended the Suffolk County Disability Job Fair to aid in the recruitment of persons with disabilities.

LIRR has two upward mobility programs including, Junior Engineer and Project Management trainee. Junior Engineer Mentorship Program, a 52-week, entry-level training program introduces participants to the railroad and familiarizes them with all the aspects of railroad operations and support departments. Budget restrictions has prevented any participants from being hired on full-time. The Project Management Trainee is a two-year entry level program working with the department of project management. Between January 1 and June 30, 2019, two program participants were hired upon their successful completion of the program.

LIRR has also partnered with Girls, Inc. to encourage young girls to pursue careers in STEM and the railroad industry. The LIRR Expansion Project Team shared a project overview with Girls, Inc. and discussed opportunities for members to interact with, and learn from women leaders on the team. Following Transit's lead, LIRR is preparing to launch four pilot employee resource groups, including women, LGBTQ, veterans, and employees with disabilities, to foster a diverse, inclusive workforce aligned with the organization's mission, values, goals, business practices, and objectives.

MTA Bus

Ms. Harleston, speaking on behalf of Craig Cipriano, reviewed the progress that MTA Bus has made in pursuit of the agency's goals and plans for the rest of the year. She emphasized that cultural competence

Page 6 of 9 MTA Diversity Committee Meeting Minutes, Monday, September 23, 2019

on diversity and inclusion is an important value that the agency wants to instill in the organization. It is the foundation for everything they do to ensure that their workforce at all levels reflect the community they serve. Among their initiatives are bus depot sponsored diversity events like the Disability Independence Day Celebration held in July, respect and inclusion gender awareness workshops, advertising job opportunities on customer information and metro card mobile sales leading to improved hiring and promotion of persons with disabilities and females in several job categories compared to the previous quarter. MTA Bus will continue working with MTA HQ Human Resources in drafting the reasonable accommodation statement for MTA job vacancy postings and continue to seek out new approaches to sourcing minorities, women, and underrepresented job categories. Currently, MTA Bus operation has 12.5% women in their apprenticeship program and hope to increase this number by having career days at the career and technical high schools in the five boroughs, which has the highest enrollment of female students. The agency is also working with the MTA Information Technology Department to ensure that the MTA employment and exam pages are accessible for people with disabilities.

New York City Transit ("NYCT")

Mr. Andrews and Ms. Lodge spoke on behalf of President Andy Byford and highlighted some of the activities that the agency has undertaken to promote and maintain a more diverse and inclusive workforce. Employee-led Transit employee groups, currently standing at 9 different groups, share affinities and interests that were launched earlier this year continue to have high employee participation and engagement as they share common experiences and challenges to assist the NYCT with identifying and addressing workplace and marketplace opportunities. The Transit Diversity Council, chaired by NYCT President Andy Byford was launched in April. It is an example of modeling the best in terms of diversity and inclusion practices as it ensures that there is a collaboration between the leaders of the transit employee groups and the executive sponsors to address affinity-related barriers and align those activities with the businesses and objectives to champion diversity and inclusion at MTA. The inclusion "Just do It" communication campaign was launched in February, and in May a lunch and learn was held on intersectionality, in June various diversity awareness events were held and in August the meet the TIG video series.

Ms. Lodge reported NYCT's accomplishments in the workforce. NYCT has participated in 18 career fairs that were sponsored by different government officials representing New York City Assembly and Congressional Districts with significant Asian and Hispanic populations. They have also partnered with the City Polytechnic High School, a P-Tech school that is linked to City College, with the intent to source people for hard to fill Science and Technology, Engineering and Mathematics positions. The shared vision is to provide City Poly students and teachers access and awareness regarding the New York City Transit and engage the students with a range of activities that will support them in exploring and gaining direct exposure to post-secondary career pathways with New York City Transit and acquire technical skills in demand by the industry. NYCT also has a continued partnership with the MTA Office of Veterans Recruitment, New York State Department of Labor, and the New York City Mayor's Office of People with Disabilities. NYCT will expand outreach of employment opportunities through distribution of monthly exam schedule notices on over 50 New York City community boards and job advertisements on 8 display platforms to New York City customers. Human Resources staff will attend disability sensitivity training as they are the first line of contact of not just the employees but also applicants before they become candidates for employments.

MTA Bridges and Tunnels

Mr. DeCrescenzo started his presentation by recognizing Shawn Moore for her efforts in EEO and Diversity at Bridges and Tunnels. For a smaller agency with 1,340 employees, it is a great

Page 7 of 9 MTA Diversity Committee Meeting Minutes, Monday, September 23, 2019

accomplishment to have an employee population that is 56% minorities and 21% females. As we are in the middle of hiring freeze and the transformation plan, the agency is focusing on how to retain people in the organization. Their senior leadership task force is looking at how their staff can move people within the agency. They focused on women, minorities, and people who are usually not comfortable in certain positions and how to give them those skillsets and introduce them to those areas. Since the start of this initiative in January, a lot of the staff are now performing double duties and learning about different areas. People are starting to recognize that this is where we need to be in the future. The agency will also have a brown bag initiative where different department heads host what their unit do in the organization. This effort hopes to bring awareness to women and minorities the skillset that the agency is looking for in their employees and possibly give them an opportunity through this transformation to move to another area they would not have considered if not for the brown bag efforts.

SBDP Small Business Development Program Update

Mr. Garner reported that due to the ongoing success of the program, Governor Cuomo has signed a new bill extending the Small Business Development Program for the next 10 years.

Mr. Cleary stated that over the last 10 years, SBDP has awarded 391 contracts totaling \$394 million. This year, 23 contracts were awarded totaling a little over \$36.6 million. There are 7 service disabled veteran firms in the program. Three firms were recently awarded contracts totaling almost \$1 million. The small business loan program over the last 10 years has issued 117 loans totaling \$16.5 million. The SBDP bond program has assisted firms in securing \$344.5 million in surety bonding. The program is currently achieving its goals.

M/W/DBE and SDVOB Contract Compliance Report

Mr. Burke reported that the MTA's overall MWBE goal is 30%. He said that 15% MWBE participation was achieved in contract awards, and 29% was achieved in contract payments during the first quarter of the state fiscal year 2019. Mr. Burke also reported that MTA's overall SDVOB goal is 6%. For the same period, he said that 2% SDVOB participation was achieved in contract awards, and 3% was achieved in payments made on ongoing contracts for the same period.

Mr. Burke said that 24% DBE participation was achieved in contract awards, and 23% was achieved in payments in ongoing contracts for the first half of 2019 Federal Fiscal Year.

Mr. Burke mentioned that the DDCR is currently monitoring over 1,800 contracts with goals, which is an increase from the previous years. In 2018, DDCR conducted 667 site visits and for 2019 from January to June, 350 visits were conducted averaging 58 monthly site visits, exceeding the 50 visits per month goal. In 2018, DDCR closed 122 contracts and for January to June of 2019, 55 contracts, averaging 9 contracts closed per month.

Mr. Burke stated that the WBE and SDVOB contract goals are not being met due to a lack of certified WBEs in certain trades and projects with specialized equipment and requirements. He also mentioned that there are less than 100 certified SDVOBs in our region. As a strategy for improvement, the DDCR will expand relationships with and actively recruit various women, veteran and ethnic trade group and associations to identify best practices in the minority community. This year MTA's threshold has been increased to \$1 million while the rest of the agencies are going to increase their threshold to \$400,000.

Capital Projects

Mr. Burke reported that for the first half of the Federal Fiscal Year 2019, the DBE goal was 18%, and

Page 8 of 9 MTA Diversity Committee Meeting Minutes, Monday, September 23, 2019

20% DBE was achieved in awards for federally funded capital projects. Payments on ongoing contracts achieved a 27% DBE participation. For state-funded capital projects, the goal was 15% and 18% of the MBE participation goal was achieved in contract awards. Payments made on ongoing contracts during the first quarter of the Fiscal Year 2020 has a 9% participation. Regarding WBEs with the goal of 15%, 21% was achieved in awards and 10% in payments. Mr. Burke also reported 2% SDVOB participation in awards and less than 1% participation in payments on ongoing contracts.

Legal Fees

Mr. Garner stated that for MWBE/SDVOB participation on legal fees, he is very optimistic that the MTA will achieve Governor Cuomo's 30% goal this year by working with the agencies to bring the firms in and better integrate them into the business practices of our agencies.

Financial Services

Mr. Isom provided an update on financial services. For the reporting period, the MTA has achieved 77.95% on MWBE/SDVOB participation, specifically 50.45% MBE participation, 17% for WBE, and 10.5% for SDVOB participation. Mr. Garner commended Mr. Isom's group for leading by example in having the highest rates in the state of New York when it comes to minority women-owned firm participation. Mr. Isom indicated that the Finance Department just completed a negotiated transaction in their underwriting syndicate that was led by a joint venture of the MBE team, Williams Capital Group and PNC Capital.

Asset Fund Managers

Mr. Garner reported that of the total assets, MWBEs manage \$1.3 billion in assets as of June 30, 2019. It is the highest number in the State of New York out of the 96 state agencies and authorities.

Adjournment

Chair Herman concluded the meeting, and upon a motion duly made and seconded, the meeting was adjourned.

Respectfully submitted, Maria Amper Assistant Deputy Chief Diversity Officer Department of Diversity and Civil Rights

Page 9 of 9 MTA Diversity Committee Meeting Minutes, Monday, September 23, 2019

MTA DIVERSITY COMMITTEE

Meeting Minutes 2 Broadway, 20th Floor New York, NY 10004 Wednesday, December 18, 2019 9:00 a.m.

Committee members present:

Rhonda Herman, Chair Linda Lacewell Neil Zuckerman

The following Committee members were absent:

Susan Metzger, Vice Chair Haeda Mihaltses Neil Zuckerman

The following is the Public Speaker: Jason Pineiro

The following were also present:

Robert Linn, MTA Board Member Helene Fromm, MTA Chief of Staff Alison MacGregor, Deputy General Counsel, MTA Legal Michael Garner, MTA Chief Diversity Officer, MTA Department of Diversity and Civil Rights ("DDCR") George Cleary, Deputy Chief Diversity Officer, Small Business Development Program ("SBDP"), DDCR Dr. Rosalyn Green, Acting Deputy Chief Diversity Officer, EEO and Title VI, DDCR Ray Burke, Acting Deputy Chief Diversity Officer, Contract Compliance, DDCR L. Danny Camacho, Assistant Deputy Chief Diversity Officer, Certification, DDCR Zenaida Rodriguez, Assistant Director, Business and Diversity Initiatives, DDCR Maria Amper, Assistant Deputy Chief Diversity Officer, DDCR Regina Oliver, Manager, DBE Certification, DDCR Nadara Wade, Manager, Title VI Compliance, DDCR Patrick Smith, Vice President, Human Resources, MTA Bridges and Tunnels Joel Andrews, Chief Officer, Office of Equal Employment Opportunity ("EEO"), NYCT Alana Smith, Director, EEO Compliance, NYCT Michael Collins, Assistant Vice President, NYCT

Page 1 of 6 MTA Diversity Committee Meeting Minutes, Wednesday, December 18, 2019

Michael Fyffe, Director, Diversity Management, MTA Long Island Rail Road ("LIRR") Stephen Papandon, Acting Vice President and General Counsel, LIRR Shibu Jacob, Manager, Diversity Management, LIRR Melissa Jones, Assistant Director, Contract Diversity Compliance and Reporting, MTA Construction and Development ("MTA C&D") Gwendolyn Harleston, Chief EEO Officer, MTA Bus Alberto Richardson, HR Business Strategies Officer, MTA Bus Patrick Isom, Manager, Financial Analysis, MTA Headquarters ("MTAHQ") Wael Hibri, Senior Vice President Shared Services, MTAHQ Mayra Bell, Director, Diversity and EEO, Metro North Railroad ("MNR") Richard Gans, Vice President and General Counsel, MNR Anthony Gardner, Acting Chief Procurement Officer, MNR Yvonne Hill-Donald, Vice President, Human Resources, MNR Raffi Odabashian, Agency Relationship Manager, MTA-IT Pei Pei Chang De Castro, Executive Deputy Inspector General, MTA OIG Sean Montgomery, Assistant Chief, MTA PD

Chair Herman introduced herself as the chair of the Diversity Committee and acknowledged the presence of MTA Board Member Robert Linn. She also recognized Linda Lacewell as a committee member.

Public Speakers

There was one speaker in the public comments portion of the meeting: Jason Pineiro. Mr. Pineiro commented on the importance of diversity at MTA as a person with Puerto Rican descent and expressed concerns about not having diverse staff participating at the last Puerto Rican Day Parade. Refer to the video recording of the meeting produced by the Metropolitan Transportation Authority for the content of his statements.

Approval of Minutes

The approval of the minutes of the Diversity Committee meeting held on June 24, 2019 and September 23, 2019 have been deferred until the next meeting in February 2020 due to lack of quorum.

2019 Diversity Committee Work Plan

Chair Herman inquired if there were any changes to the 2019 Work Plan. Mr. Garner stated that there were no updates.

Chair Herman asked if there are any comments from committee member Ms. Lacewell, who replied there were no comments.

Mr. Garner brought to Chair Herman's attention that the 2020 Work plan is included in the Diversity Meeting Materials for her review.

Page 2 of 6 MTA Diversity Committee Meeting Minutes, Wednesday, December 18, 2019

Mr. Garner began the presentation by highlighting the success of MTA's MWDBE program, citing that last year the MTA paid \$736 million to minority women-owned firms which constitutes 26% of all the payments, making MTA ranked number one out of the 96 agencies and authorities in the state. In the first two quarters alone of the last year, MTA already paid \$477 million to minority women-owned businesses. He also reported that 166 firms participated in MTA's fifth annual DBE Opportunity Day, co-sponsored by the FTA. While the national average for DBE participation is 17%, MTA's goal is 18%. During the first 6 months of last year, 28% was achieved and in the next 6 months, 26% was achieved which is the highest in the nation. Mr. Garner recognized the support of his staff, the MTA Board, the MTA Chairman, and the Governor of the State of New York.

Business and Diversity Initiatives

Ms. Rodriguez reported that DDCR participated in several events during the third quarter of the calendar year which included hosting the MWBE Legal Services Networking Forum and the DBE certification workshops in-house. MTA also partnered with sister agencies and advocacy organizations on several external events including the 25th anniversary of the Competitive Edge conference and the Harlem Week Event at Columbia University, the New York City Economic Development Day where business and political leaders participated and NYCT's president Andy Byford was the guest speaker. She thanked the agency-wide procurement staff for their ongoing commitment in participating in all the DDCR events.

Certification Activity Report

Mr. Camacho reported that for the third quarter of 2019, there were 42 firms certified. This is an increase from the number of firms certified last year during the same period. He gave credit to DDCR's outreach efforts in getting more firms to apply for DBE certification.

SBDP Small Business Development Program Update

Mr. Garner stated that although the Small business Development Program is expiring in two weeks, Governor Cuomo has signed a new bill extending the Small Business Development Program for the next 10 years.

Mr. Cleary reported that over the last 10 years, SBDP has awarded 396 contracts with over \$400 million in contract value. In 2019, 28 contracts were awarded valued at \$41 million. The goal for this year is to award \$80 million and as of last month, the program is 15% away from reaching the goal. The small business loan program over the last 10 years has issued 120 loans totaling to \$17 million. The SBDP bond program has assisted firms in securing \$344 million in surety bonding. The program is currently achieving its goals and trending upwards.

Third Quarter 2019 EEO Activities

Mr. Sang provided an update on the 3rd quarter EEO activities stating that the MTA's overall workforce is currently comprised of 74,018 employees, of which 18% are women, 70% are minorities, 3% are veterans, and 0.3% are employees who self-identified as persons with disabilities. With regards to new hires, women and minorities were hired at a higher percentage than their current workforce representations. The utilization of women and minorities in the workforce has remained constant in comparison to the same period in 2018.

Page 3 of 6 MTA Diversity Committee Meeting Minutes, Wednesday, December 18, 2019

Mr. Sang introduced Michael Collins, the Assistant Vice President for Diversity and Inclusion, at NYCT to present an overview of transit's diversity and inclusion efforts, including transportation employee groups in response to Chair Herman's request during the last diversity committee meeting. Mr. Collins showed in his video an overview of his unit's comprehensive approach to diversity and inclusion, with more focus on inclusion rather than compliance. He highlighted strategies to establish diversity and inclusive behavior is like so people can feel appreciated and give their best work in the organization, and integrating diversity and inclusion in how business is conducted. These strategies have elements that include communication, education and training, and establishing transit employee groups with executive sponsors. The diversity advisory council is part of the employee group program with New York City Transit President Andy Byford as the chairman of the council.

Commissioner Lacewell first commended staff on the success of the MWDBE program, recognizing the positive impact of financial inclusivity in various communities. She then reiterated her previously stated concern that although the number of women in MTA's workforce has been increasing, 18% participation is a very low level that needs improvement, further suggesting that 2020 be The Year of the Women for MTA, focusing on getting more women into its workforce. She conceded that the main obstacle often cited for women to join the workforce is child care, and there's not much MTA can do in that regard. She further stated that women should be participating equally in the MTA workforce and that a dramatic plan with concerted strategies and very thoughtful planning from MTA's Diversity and EEO officers, will have to be implemented to change this paradigm.

Chair Herman stated she agreed with Commissioner Lacewell, and asked that at the next diversity meeting, staff members provide data on what has been done, additional strategies and ideas to improve women participation in the MTA workforce.

Commissioner Linn suggested that more board members be invited to the Diversity meeting and said that he will do everything he can to expand and enhance board participation. He applauded the group for their extraordinary work.

Mr. Collins continued his presentation by sharing how the nine employee resource groups are empowering women in transit and this is a lever we can use to improve the representation of women in the workforce. Panel discussions about women in leadership and resume writing sessions were conducted. All the groups: Disabilities group, All-generational group, Black group, Latinos and friends group, Cultural Pride Express, and Transportation Asian group are open to all MTA employees. Mr. Collings further stated that the groups are also a resource to help with recruitment, general communications and marketing to customers that represent the affinities of the employee resource groups.

Mr. Garner supported Mr. Collins' statements and mentioned that the same manner in which the business side was turned around, focusing on best practices, innovation, and resources, it's the same focus it's going to take in order for MTA to hire in an inclusive and diverse manner. As we live in the most diverse city in the world, we need to focus and come up with strategies to recruit, hire, and retain in an inclusive and diverse manner. He noted that Mr. Sang led an effort to gather the agencies together and come up with the 10 best practices with respect to this.

Dr. Green stated this would be a perfect opportunity to prepare a special presentation for the next board meeting to focus on strategies looking at where women are placed within the agency and all levels. Dr. Green further stated that one of the strengths behind the equal opportunity program is the data and its accuracy in identifying availability, and then monitoring it internally to determine if we are underutilized in different areas. The objective is to be fully inclusive and fully diverse in every area

Page 4 of 6 MTA Diversity Committee Meeting Minutes, Wednesday, December 18, 2019

and every layer within the organization. The US Department of Labor's Standard Occupational Classification system is used to make sure we have the most accurate data to identify, who is available, in what job categories and job titles. As the code classification system has been updated and modified later in 2018, job titles will have to be reviewed and updated to make sure they align with the modifications, so that using that and census data, we can be sure that sound and feasible goals are set for every job within the MTA. As job titles are reviewed and updated, this will allow time to craft a strategy and customize a plan looking at placement, recruitment and retention of women in the agency. She mentioned that the plan that they will be putting together will be communicated in the next diversity meetings where they could also discuss implementation.

Interagency Task Force

Mr. Garner explained that the interagency task force was created to talk about MWBE issues at each of the MTA operating agencies with respect to the chief engineers and the procurement officers, and will meet every 6 months. He further stated a current challenge is to go out into the marketplace, bring more firms in certify them and integrate them into the agency process. He noted a recent meeting with Janno Lieber to address the challenge of utilizing 30% for MWBE firms on the new \$54 billion five-year capital plan, has resulted in a plan to create a new targeted advertising campaign that will also include a digital component.

M/W/DBE and SDVOB Contract Compliance Report

Mr. Burke reported that the MTA's overall MWBE goal is 30%, and the current attainment is 26% in contract payments during the first two quarters of the state fiscal year 2019. Mr. Burke also reported that MTA's overall SDVOB goal is 6%. For the same period, he said that 4% SDVOB participation was achieved in payments made on ongoing contracts.

Mr. Burke said the DBE goal was 18% but a 26% DBE participation was achieved on payments in ongoing contracts for the 2019 Federal Fiscal Year.

Mr. Burke mentioned that the DDCR is currently monitoring over 1,151 active contracts with goals, which is an increase from the previous years. In 2019, DDCR averaged 57 monthly site visits, exceeding the 50 visits per month goal. For the same period, DDCR averaged 9 closed contracts per month.

Mr. Burke stated that the WBE and SDVOB contract goals are not being met due to a lack of certified WBEs in certain trades and projects with specialized equipment and requirements and historical contracts that were awarded 10% WBE goals. He also mentioned that there are less than 100 certified SDVOBs in our region. As a strategy for improvement, the DDCR will expand outreach efforts to actively recruit various women, veteran and ethnic trade group and associations to identify best practices in the minority community. This year the MTA's threshold has been increased to \$1 million while the rest of the agencies will increase their threshold to \$400,000.

Capital Projects

Mr. Burke reported that for the first half of the Federal Fiscal Year 2019, the DBE goal was 18%, and 20% DBE was achieved in awards for federally funded capital projects. Payments on ongoing contracts achieved a 20% DBE participation. For state-funded capital projects, the goal was 15% and 18% of the MBE participation goal was achieved in contract awards. Payments made on ongoing contracts during the first quarter of the Fiscal Year 2020 had a 9% participation. WBEs with the goal of 15%, achieved 15% in awards and 9% in payments. Mr. Burke also reported 4% SDVOB participation in awards and less than 1% participation in payments on ongoing contracts.

Page 5 of 6 MTA Diversity Committee Meeting Minutes, Wednesday, December 18, 2019

Commissioner Lacewell commented on Mr. Burke's presentation that she agreed that his strategy to increase participation by having more firms certified could make a huge difference. She further mentioned that the Governor's office's push to reach increasingly higher MWBE goals, that after reaching a certain goal a huge sustained push to get a lot of other firms certified then had a dramatic result of increasing participation.

Mr. Garner added that last year the Governor announced his MWBE results. The 97 state agencies paid approximately \$2.9 billion in contracts to minority-women owned firms and 25% of this came from MTA. Our utilization has been at 26% in the past years. If the MTA improves its utilization, then the Governor will reach his 30% goals. All current MTA projects not meeting goal, have been identified and targeted to meet with Agency presidents and develop an action plan for improvement over the next 6 months. All efforts are being expended to reach the governor's goal of 30%.

Legal Fees

Mr. Garner stated that for MWBE/SDVOB participation on legal fees, he is very optimistic that the MTA will achieve Governor Cuomo's 30% mandated goal this year by working with the agencies to bring the firms in and better integrate them into the business practices of our agencies. He indicated that 3 years ago, the MWBE participation was at 4% and currently is at 18% in the first six months of the fiscal year. DDCR is monitoring every month to make sure that the 36 MWBE law firms brought in and signed contracts are getting assignments.

Financial Services

Mr. Isom provided an update on financial services. For the reporting period, the MTA has exceeded the state's goal, by achieving 58% on MWBE/SDVOB participation despite the limited number of negotiated bond transactions. Mr. Garner thanked the leadership of Robert Foran, Patrick McCoy, and Patrick Isom for making sure that MWBE investment bankers are getting a fair share of fees that the MTA is paying.

Asset Fund Managers

Mr. Garner reported that of the total assets, MWBE asset management firms manage \$1.3 billion in assets as of September 30, 2019. He mentioned that the MTA's new chief investment officer will be presenting in the next diversity meeting on what she is doing to increase that.

Adjournment

Chair Herman concluded the meeting, and upon a motion duly made and seconded, the meeting was adjourned.

Respectfully submitted, Maria Amper Assistant Deputy Chief Diversity Officer Department of Diversity and Civil Rights

Page 6 of 6 MTA Diversity Committee Meeting Minutes, Wednesday, December 18, 2019



2020 Diversity Committee Work Plan

I. RECURRING AGENDA ITEMS

Approval of Minutes Committee Work Plan MTA Agency-wide Business and Diversity Initiatives and EEO Programs Activities MTA DBE Certification Program Activities M/W/DBE and SDVOB Contract Compliance Activities Action Items (if any)

Responsibility

Responsibility

Committee Chair & Members Committee Chair & Members

Dept. of Diversity/Civil Rights Dept. of Diversity/Civil Rights

Dept. of Diversity/Civil Rights As listed

II. SPECIFIC AGENDA ITEMS

February 2020

2020 EEO Policy 2020 Departmental Goals 2019 Year-End Report Recruitment Strategies for MTAHQ and MTA Agencies

Diversity Committee Charter Review

<u>May 2020</u>

1st Quarter 2020 Report

September 2020

2nd Quarter 2020 Report Recruitment Strategies for MTAHQ and MTA Agencies

December 2020

3rd Quarter 2020 Report Status Report on MTA Inter-Agency M/W/DBE and SDVOB Task Force 2021 Diversity Committee Work Plan Dept. of Diversity/Civil Rights Dept. of Diversity/Civil Rights Dept. of Diversity/Civil Rights

Dept. of Diversity/Civil Rights, MTAHQ and Agency Staff Committee Chair and Members

Dept. of Diversity/Civil Rights

Dept. of Diversity/Civil Rights

Dept. of Diversity/Civil Rights, MTAHQ and Agency Staff

Dept. of Diversity/Civil Rights

Dept. of Diversity/Civil Rights Dept. of Diversity/Civil Rights

Detailed Summary

I. RECURRING

Approval of Minutes

Approval of the official proceedings of the previous month's Committee meeting.

Diversity Committee Work Plan

An update of any edits and/or changes in the work plan.

MTA Agency-wide Business and Diversity Initiatives Program Activities

The MTA Department of Diversity and Civil Rights update of planned Agency-wide Business and Diversity Initiatives Program activities.

MTA Agency-wide EEO Program Activities

The MTA Department of Diversity and Civil Rights update of agency-wide workforce analysis, new hires and EEO and Title VI complaints.

MTA DBE Certification Program Activities

MTA Department of Diversity and Civil Rights update of DBE Certification Program activities.

M/W/DBE and SDVOB Contract Compliance Activities

MTA Department of Diversity and Civil Rights update of M/W/DBE and SDVOB contract activities and program initiatives.

Action Items

Staff summary documents presented to the Board for approval of items affecting business standards and practices.

II. SPECIFIC AGENDA ITEMS

February 2020

Recommitment to Equal Employment Opportunity ("EEO")

Each year, the MTA disseminates Policies addressing the Americans with Disabilities Act ("ADA"), Sexual and Other Discriminatory Harassment Prevention and EEO in order to reaffirm MTA's commitment to ensuring a work place environment free from illegal discrimination and to ensure continued compliance with all applicable laws and regulations. The Department of Diversity and Civil Rights will present the 2020 EEO Policy.

Overview of 2020 MTA Department of Diversity/Civil Rights Departmental Goals

The MTA Department of Diversity and Civil Rights will present an overview of Departmental goals and objectives for 2020.

2019 Year-End Report

The Department of Diversity and Civil Rights will present 2019 year-end update on MTA Agency-wide EEO and M/W/DBE and SDVOB contract compliance activities.

Recruitment Strategies

Staff from the Department of Diversity and Civil Rights, MTAHQ and MTA Agencies will present recruitment strategies to address underutilization of minorities and women in the workforce.

Diversity Committee Charter Review

The Diversity Committee will review and assess the adequacy of its charter and recommend changes as necessary.

<u>May 2020</u>

Recommitment to EEO

The Department of Diversity and Civil Rights will present the 2020 ADA and Sexual and Other Discriminatory Harassment Policies.

1st Quarter 2020 Report

The Department of Diversity and Civil Rights will present 1st quarter 2020 update on MTA Agency-wide EEO, and M/W/DBE and SDVOB contract compliance activities.

September 2020

2nd Quarter 2020 Report

The Department of Diversity and Civil Rights will present 2nd quarter 2020 update on MTA Agency-wide EEO, and M/W/DBE and SDVOB contract compliance activities.

Recruitment Strategies

Staff from the Department of Diversity and Civil Rights, MTAHQ and MTA Agencies will present recruitment strategies to address underutilization of minorities and women in the workforce.

December 2020

3rd Quarter 2020 Report

The Department of Diversity and Civil Rights will present 3rd quarter 2020 update on MTA Agency-wide EEO and M/W/DBE and SDVOB contract compliance activities.

Status Report on MTA Inter-Agency M/W/DBE and SDVOB Task Force

The Department of Diversity and Civil Rights report will address progress made by the Task Force to improve M/W/DBE and SDVOB participation.

2021 Diversity Committee Work Plan

The Department of Diversity and Civil Rights will present an updated Diversity Committee Work Plan for 2021.

Metropolitan Transportation Authority Department of Diversity and Civil Rights

Executive Summary

February 26, 2020





Business & Diversity Initiatives

During calendar year 2019, DDCR participated in several outreach events focused to increase MWDBE and SDVOB participation. The majority of firms identified were in the areas of Construction and Professional Services.

Master Page # 30 of 131 - Diversity Committee Meeting 2/26/2020

Certification Activity Report

DDCR continues to see an increase in firms attending the bi-monthly DBE certification workshops. This has resulted in an increase of number of firms being certified.

Status: Increased DBE Certifications

- Trends
 - ✓ Upward
 - Constant
 - Downward
- Strategies for Improvement: n/a



EEO(full report on pages 56-79)

- MTA's overall workforce is currently comprised of 73,939 employees; of which 13,255 (18%) are Females,* 51,566 (70%) are Minorities, 2,057 (3%) are Veterans,* and 273 (0.4%) are People with Disabilities.** A breakdown of the MTA-wide workforce is detailed on page 57.
- MTA Agencies hired 4,195 employees; of which 946 (23%) are females,* 3,249 (77%) are Minorities and 139 (3%) are veterans.**
- MTA Agencies handled a total of 455 EEO complaints; of which 277 were internal and 178 were external. In the fourth quarter of 2018, MTA Agencies handled a total of 591 EEO complaints; of which 324 were internal and 267 were external complaints.
- As of December 31, 2019, utilization of females and minorities has remained constant when compared to 2018.



EEO (Continued)

- **<u>Status:</u>** 5 of 8 goals are met
- Trends
 - Upward
 - Constant
 - Downward

Strategies for Improvement:

- Increase Staffing
- Expand relationships with professional and minority organizations to increase applicant pool.



Small Business Development Program (as of December 31, 2019)

The Program – Current Status

Record year in 2019. The goal was **\$80 million.** SBDP awarded **58 contracts** totaling **\$86.8 million**.

The Small Business Development Program (SBDP) awarded **427 contracts** totaling **\$446.4 million**.

SBDP successfully recruited **eleven (11)** Service Disabled Veteran-Owned Business (SDVOB) certified firms. Three (3) firms were awarded contracts totaling \$1.1 million.

The Small Business Development Loan Program issued 120 loans totaling \$16.8 million.

The Small Business Development Bond Program has assisted SBMP (Small Business Mentoring Program) Tier 2 and SBFP (Small Business Federal Program) firms in securing **\$412 million** in surety bonds.

SBDP expired December 2019. Due to legislative action, program was extended to 2029.



Small Business Development Program (continued)

Status: Program is achieving its goals.

Trends

- ✓ Upward
- Constant
- Downward

Strategies for improvements: n/a



MWDBE and SDVOB Contract Compliance

- 30% NY State Fiscal Year 2019-2020 MWBE Goal
 - 22% MWBE participation in contract awards*
 - 26% MWBE participation in contract payments*
- 6% NY State Fiscal Year 2019-2020 SDVOB Goal
 - 3% SDVOB participation in contract awards*
 - 4% SDVOB participation in contract payments*
- 18% Federal Fiscal Year 2018-2019 DBE Goal
 - **26%** DBE participation in contract awards
 - 19% DBE participation in contract payments on ongoing contracts
 - 15% DBE participation on payments on closed contracts
 - * First three quarters of the NY State Fiscal Year 2019-2020



MWDBE and SDVOB Contract Compliance (Continued)

- Currently, DDCR monitors more than 1,050 contracts for MWDBE and SDVOB goal compliance.
- In 2019, DDCR conducted 676 site visits for MWDBE and SDVOB contract compliance.
 - Monthly Average: 56
- In 2019, DDCR has closed 113 contracts.
 - Monthly Average: 9



- MWDBE and SDVOB Contract Compliance (Continued)
- Status: MWBE and SDVOB goals are not being met
- Trends
 - ☑ Upward: SDVOB participation on contract payments
 - ☑ Constant: MBE participation on contract payments
 - ☑ Downward: : WBE participation on contract payments

Strategies for Improvement:

- DDCR will expand on building relationships with various women, veteran and minority trade groups and associations to identify qualified firms in the minority business community.
- Design smaller contracts for greater participation by MWDBE/SDVOBs.
- Due to legislative actions in Albany, discretionary spending threshold was increased from \$400k to \$1M.
- Hiring additional MWDBE/SDVOB Contract Compliance staff.



Capital Projects

Federal Participation Goal: 18%

(Federal Fiscal Year 2019 (October 2018 to September 2019))

- Total Awards: \$465M
- Total DBE Awards: \$95M (20%)

New York State MBE Participation Goal: 15%

(First Three Quarters NYS Fiscal Year 2019-2020 (April 2019 to December 2019))

- Total Awards: \$896M
- Total MBE Awards: \$181M (20%)

- Total Payments: \$803M
- Total DBE Payments: \$158M (20%)
- Total Payments: \$1.07B
- Total MBE Payments: \$112M (10%)

New York State WBE Participation Goal: 15%

(First Three Quarters NYS Fiscal Year 2019-2020 (April 2019 to December 2019))

- Total Awards: \$896M
- Total WBE Awards: \$137M (15%)

- Total Payments: \$1.07B
- Total WBE Payments: \$106M (10%)

■ Service Disabled Veteran-Owned Business Participation Goal: 6%

(First Three Quarters NYS Fiscal Year 2019-2020 (April 2019 to December 2019))

- Total Awards: \$382M
- Total SDVOB Awards \$16M (4%)

- Total Payments: \$622M
- Total SDVOB Payments: \$2M (.24%)

*Report is based on original contract amount provided by MTA Agencies for third-party design and construction contracts (excluding rolling stock and signals).



Master Page # 39 of 131 -Diversity Committee Meeting 2/26/2020

Capital Projects (Continued)

Status: DBE goals are met

MWBE/SDVOB goals are not being met

Trends

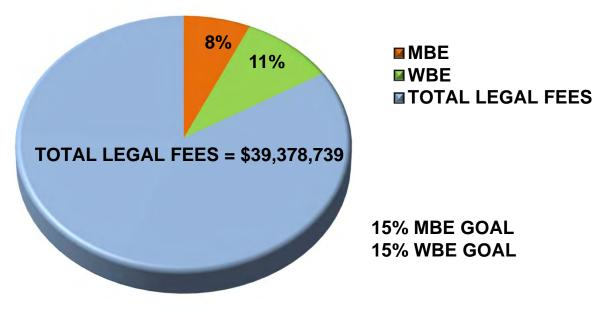
- Upward
- ☑ Constant: MBE and WBE participation on contract payments
- Downward: SDVOB participation in contract payments

Strategies for Improvement:

- DDCR will expand on building relationships with various women, veteran and minority trade groups and associations to identify qualified firms in the minority community.
- Hiring more MWDBE/SDVOB contract compliance staff



MTA All Agency Legal Fees (April - December 2019)



Actual MBE Participation = \$3,170,144 or 8% Actual WBE Participation = \$4,499,185 or 11%



MTA All Agency Legal Fees (Continued)

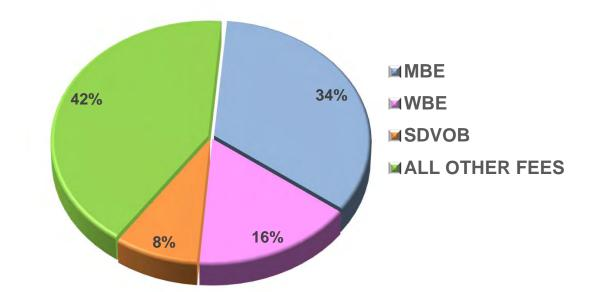
- Status: MWBE goals are not being met
- Trends
 - ✓ Upward
 - Constant
 - Downward

Strategies for Improvement:

- Host an additional all-agency orientation session for prequalified minority law firms.
- Mentor MWBE law firms to handle more specialized cases.



Financial Services MTA All Agency Underwriter Fees (April – December 2019)



Actual WBE Participation = \$157,286 or 16% Actual MBE Participation = \$331,278 or 34% Actual SDVOB Participation = \$82,160 or 8% All Other Underwriting Fees = \$408,497 or 42% Total Underwriting Fees = \$979,223



Financial Services (Continued)

- Status: All goals were met. Total fees paid to MWBE/SDVOB is <u>58%</u>!!!
- Trends
 - Upward
 - Constant
 - Downward
- Strategies for Improvement: n/a



Asset Fund Managers – MWBE Participation Combined Plans (as of December 31, 2019)

Combined Plans

- Total assets managed by MWBEs: \$1.45 billion; or 17% of total assets
- Majority of assets are in traditional asset classes
- Traditional assets managed by MWBEs: \$1.35 billion; or 25% of traditional assets
 - MWBE firms manage
 - 56% of US Equities
 - 37% of Real Estate
 - 27% of Non-US Equities
 - 8% of Fixed Income
 - 1 % of Opportunistic
- Alternative investments managed by MWBE's: \$99.9 million; or 3% of alternative investments



Asset Fund Managers – MWBE Participation Combined Plans (Continued)

New England Pension Consultants (NEPC) Diversity Advisory Committee

"In the interest of promoting equal access to all who seek to provide financial services to the MTA sponsored defined benefit plans, the MaBSTOA Investment Committee and the MTA Defined Benefit Pension Plan Board of Managers of Pensions has directed its investment advisor, NEPC, to review whether minority-owned and women-owned investment management firms are qualified in connection with every investment manager search that the investment advisor performs."



Metropolitan Transportation Authority Department of Diversity and Civil Rights

Business and Diversity Initiatives

February 26, 2020





<u>October</u>

2019 New York State Annual Minority and Women-Owned Business Enterprise Forum DDCR presents "DBE Certification Session"

APTA Conference presents "COMTO NY Small Business Networking Event "The Power of Collaboration"

47th Annual National Organization of Minority Architects Conference and Exposition

Silicon Harlem Conference MWBE Training and Job Fair

City and State Government Procurement Conference

MTA DDCR presents "LIRR 3rd Track Expansion MWBE Outreach Event"

November

Annual LaGuardia Small Business Government and Business Matchmaker

Veteran's Business Expo NYC Presents "Veteran Business Expo"

Nassau County Executive and Farmingdale Small Business Development Center Government and Business Matchmaker

VETCON 2019 - Veterans in Economic Transition Conference

Amazon Mission Possible: Small Business and Government Innovation



December

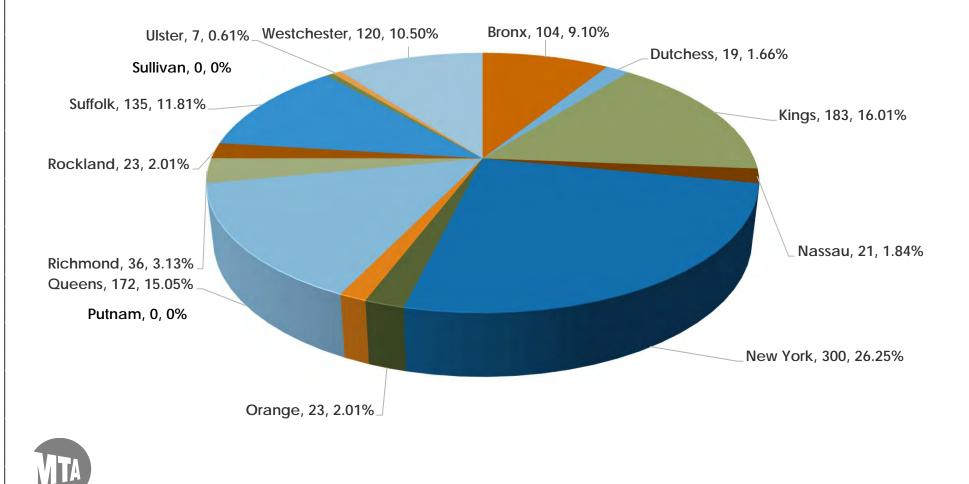
Empire State Development and Harlem Community Development Corporation present: Industry Opportunity Day for Supply and Demand Utilization

DDCR presents "DBE Certification Session"

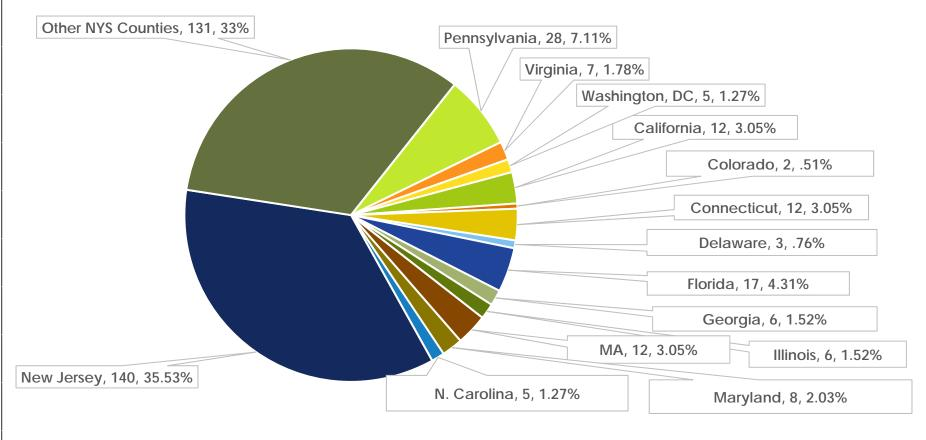
MTA and COMTO NY present "DBE Opportunity Day"



Outreach Conducted In MTA Region Service Area (14 Counties)

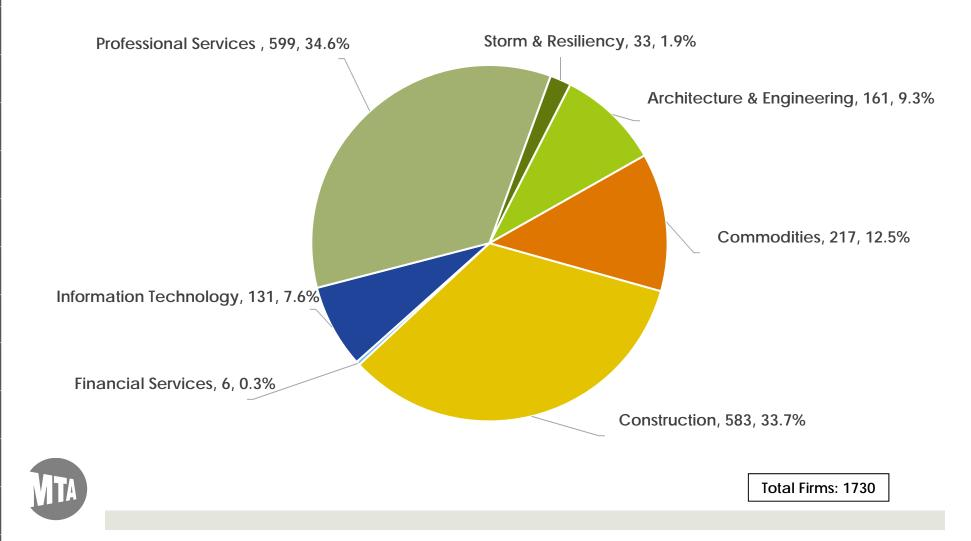


Outreach Conducted Outside MTA Region Service Area

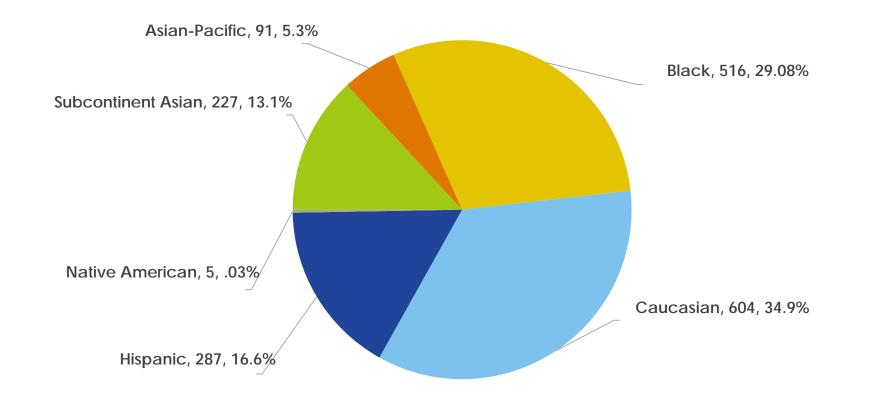


MTA

Outreach Results By Business Type



Outreach Results By Ethnicity





Metropolitan Transportation Authority Department of Diversity and Civil Rights

DBE Certification Activity Report

February 26, 2020



MTA DBE Certification Unit

CERTIFICATION APPLICATIONS RECEIVED 2017-2019

	2019	2018	2017
January	12	29	13
February	0	6	8
March	6	11	14
April	7	2	9
Мау	6	13	8
June	13	4	9
July	1	18	11
August	12	4	14
September	6	3	7
October	11	26	9
November	6	0	16
December	12	13	5
TOTAL	92	129	123

CERTIFICATION ACTIVITY FOR NEW APPLICATIONS 2017-2019

	2019	2018	2017
CERTIFIED	90	59	60
DENIED	0	0	0
RETURNED	6	8	40
INELIGIBLE	1	0	0
WITHDRAWN	22	17	27
TOTAL	119	84	127



Metropolitan Transportation Authority Department of Diversity and Civil Rights

MTA-Wide Workforce as of December 31, 2019

February 26, 2020

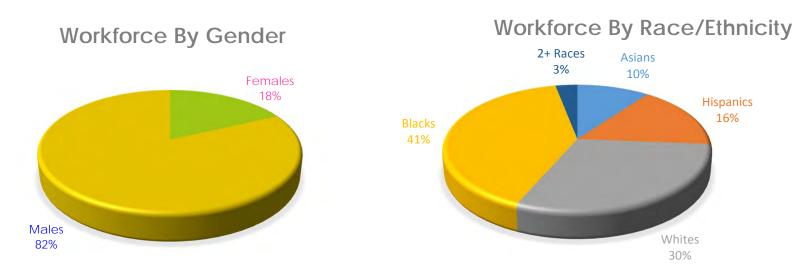


MTA-Wide Workforce as of December 31, 2019

Agency		то	TAL	Minor	rities	WHIT	ES	BLA	СКЅ	HISPA	VICS	ASI	ANS	AI/	AN*	NHC)PI**	2+ R/	ACES	VETE	RANS
		#	%	#	%	#	%	#	%	#	%	#	%	#	%	#	%	#	%	#	%
B&T		1,296		731	56%	565	44%	330	25%	244	19%	91	7%	4	0%	1	0%	61	5%	79	6%
	F	277	21%	220	17%	57	4%	133	10%	53	4%	21	2%	2	0%	0	0%	11	1%	13	16%
	М	1,019	79%	511	39%	508	39%	197	15%	191	15%	70	5%	2	0%	1	0%	50	4%	66	84%
BUS		4,090		3272	80%	818	20%	1,845	45%	862	21%	355	9%	10	0%	12	0%	188	5%	54	1%
	F	522	13%	473	12%	49	1%	296	7%	131	3%	23	1%	1	0%	0	0%	22	1%	5	9%
	М	3,568	87%	2799	68%	769	19%	1,549	38%	731	18%	332	8%	9	0%	12	0%	166	4%	49	91%
ccc		119		66	55%	53	45%	19	16%	12	10%	30	25%	1	1%	0	0%	4	3%	3	3%
	F	45	38%	34	29%	11	9%	12	10%	9	8%	12	10%	0	0%	0	0%	1	1%	1	33%
	М	74	62%	32	27%	42	35%	7	6%	3	3%	18	15%	1	1%	0	0%	3	3%	2	67%
HQ		2,681		1528	57%	1,153	43%	602	22%	361	13%	417	16%	6	0%	1	0%	141	5%	76	3%
	F	890	33%	642	24%	248	9%	321	12%	126	5%	133	5%	0	0%	1	0%	61	2%	8	11%
	М	1,791	67%	886	33%	905	34%	281	10%	235	9%	284	11%	6	0%	0	0%	80	3%	68	89%
LIRR		7,626		2828	37%	4,798	63%	1,300	17%	876	11%	340	4%	28	0%	5	0%	279	4%	508	7%
	F	1,126	15%	592	8%	534	7%	346	5%	128	2%	67	1%	3	0%	1	0%	47	1%	22	4%
	М	6,500	85%	2236	29%	4,264	56%	954	13%	748	10%	273	4%	25	0%	4	0%	232	3%	486	96%
MNR		6,660		2596	39%	4,064	61%	1,327	20%	749	11%	206	3%	25	0%	1	0%	288	4%	502	8%
	F	845	13%	549	8%	296	4%	319	5%	123	2%	55	1%	4	0%	1	0%	47	1%	18	4%
	М	5,815	87%	2047	31%	3,768	57%	1,008	15%	626	9%	151	2%	21	0%	0	0%	241	4%	484	96%
NYCT		51,467		40545	79%	10,922	21%	23,920	46%	8,825	17%	6,208	12%	116	0%	20	0%	1,456	3%	835	2%
	F	9,550	19%	8840	17%	710	1%	6,550	13%	1,501	3%	485	1%	20	0%	3	0%	281	1%	70	8%
	М	41,917	81%	31705	62%	10,212	20%	17,370	34%	7,324	14%	5,723	11%	96	0%	17	0%	1,175	2%	765	92%
Total		73,939		51,566	70%	22,373	30%	29,343	40%	11,929	16%	7,647	10%	190	0%	40	0%	2,417	3%	2,057	3%



MTA-Wide Workforce as of December 31, 2019



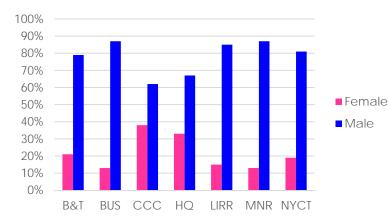
MTA employed **73,939** people: **18%** of the workforce were females, **70%** minorities, and veterans comprised **3%**.

- The percentage of females employed in the workforce has remained constant when compared to 4Q18.
- The percentage of minorities in the workforce has increased by 1% when compared to 4Q18.

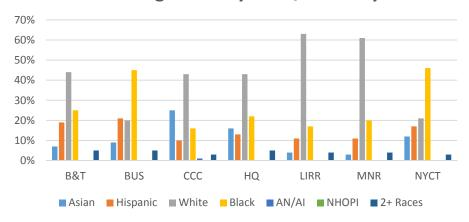


MTA-Wide Workforce by Gender and Race/Ethnicity as of December 31, 2019

MTA Agencies By Gender



MTA Agencies By Race/Ethnicity



Agency	Employees	Females	Minorities
B&T	1296	21%	56%
BUS	4090	13%	80%
CCC	119	38%	55%
HQ	2681	33%	57%
LIRR	7626	15%	37%
MNR	6660	13%	39%
NYCT	51,467	19%	79%



Definitions of EEO Job Categories

- Officials & Administrators Occupations in which employees set broad policies, exercise overall responsibility for execution of these policies, or direct individual departments or special phases of the agency's operations, or provide specialized consultation on a regional, district or area basis.
- Professionals Occupations which require specialized and theoretical knowledge which is usually acquired through college training or through work experience and other training which provides comparable knowledge.
- Technicians Occupations which require a combination of basic scientific or technical knowledge and manual skill which can be obtained through specialized post-secondary school education or through equivalent on-the-job training.
- Protective Services Occupations in which workers are entrusted with public safety, security and protection from destructive forces.



Definitions of EEO Job Categories

- Paraprofessionals Occupations in which workers perform some of the duties of a professional or technician in a supportive role, which usually require less formal training and/or experience normally required for professional or technical status.
- Administrative Support Occupations in which workers are responsible for internal and external communication, recording and retrieval of data and/or information and other paperwork required in an office.
- Skilled Craft Occupations in which workers perform jobs which require special manual skill and a thorough and comprehensive knowledge of the process involved in the work which is acquired through on-the-job training and experience or through apprenticeship or other formal training programs.
- Service Maintenance Occupations in which workers perform duties which result in or contribute to the comfort, convenience, hygiene or safety of the general public or which contribute to the upkeep and care of buildings, facilities or grounds of public property.



MTA-Wide Underutilization Analysis Overview

MTA and all agencies conducted a utilization analysis of females and minorities in its workforce. The utilization analysis consists of comparing the percentage of females and minorities in the workforce to the percentages of qualified females and minorities in the relevant labor market.

As of December 31, 2019, a majority of the underrepresentation of **females**, **Asians**, **Blacks** and **Hispanics** occurred within the Technicians, Skilled Craft, Administrative Support and Service Maintenance job categories.

The following charts provide shaded/bolded areas that represent underutilization for each agency by EEO job category: (1) the female and minority workforce percentages for each agency; (2) estimated availability of females and minorities based on 2010 Census data by EEO job category; and (3) whether or not the estimated availability percentages were met for females and minorities within each of the EEO job categories.



Note: The following numbers and information do not reflect underutilization for specific job groups. In addition, the numbers and information provided do not show statistical disparities or explain the reasons or provide a root cause analysis for any identified underutilization.

		Bla	cks	Hispa	nics	Asi	ans	AI/	AN*	NНО	PI**	2+ R	laces	Wh	ites
	Gender	Est Avail	Actual %	Est Avail	Actual %	Est Avail	Actual %	Est Avail	Actual %	Est Avail	Actual %	Est Avail	Actual %	Est Avail	Actual %
Officials & Administrators															
B&T	F	8%	11%	4%	33%	3%	4%	0%	0%	0%	0%	1%	2%	10%	7%
	М	7%	11%	6%	8%	5%	9%	0%	0%	0%	0%	3%	4%		
BUS	F	5%	10%	2%	3%	2%	3%	0%	0%	0%	0%	1%	2%	16%	4%
	М	6%	16%	5%	12%	5%	10%	0%	0%	0%	0%	1%	4%		
CCC	F	4%	7%	3%	5%	3%	8%	0%	0%	0%	0%	0%	0%	15%	11%
	M	4%	4%	3%	3%	9%	19%	0%	1%	0%	0%	1%	2%		
HQ	F	5%	13%	3%	5%	4%	6%	0%	0%	0%	0%	1%	2%	16%	13%
	М	7%	8%	4%	3%	6%	11%	0%	0%	0%	0%	1%	4%		
LIRR	F	5%	4%	2%	2%	1%	2%	0%	0%	0%	0%	1%	1%	11%	10%
	М	7%	8%	6%	8%	3%	4%	0%	0%	0%	0%	2%	4%		
MNR	F	4%	5%	2%	3%	2%	4%	0%	0%	0%	0%	1%	1%	10%	10%
	M	8%	10%	5%	6%	3%	5%	0%	0%	0%	0%	2%	3%		
NYCT	F	7%	12%	2%	2%	2%	3%	0%	0%	0%	0%	1%	1%	9%	6%
	М	14%	19%	7%	9%	8%	11%	0%	0%	0%	0%	1%	4%		



		Blac	ks	Hisp	anics	Asi	ans	AI/	AN*	NHO	PI**	2+ F	laces	Wh	ites
Job Category	Gender	Est Avail	Actual %	Est Avail	Actual %	Est Avail	Actual %	Est Avail	Actual %	Est Avail	Actual %	Est Avail	Actual %	Est Avail	Actual %
Professionals															<u> </u>
B&T	F	8%	16%	4%	10%	3%	5%	0%	0%	0%	0%	1%	2%	14%	13%
	М	7%	7%	8%	10%	5%	6%	0%	0%	0%	1%	1%	7%		
BUS	F	10%	16%	6%	11%	5%	9%	0%	0%	0%	0%	2%	3%	13%	6%
	М	6%	12%	4%	5%	8%	17%	0%	0%	0%	0%	1%	5%		
ссс	F	11%	26%	7%	5%	11%	26%	0%	0%	0%	0%	0%	0%	23%	5%
	М	9%	11%	6%	0%	8%	5%	0%	0%	0%	0%	1%	5%		
НQ	F	6%	15%	4%	5%	4%	7%	0%	0%	0%	0%	1%	3%	20%	8%
	М	5%	12%	4%	8%	5%	15%	0%	0%	0%	0%	1%	4%		
LIRR	F	3%	2%	2%	2%	2%	4%	0%	0%	0%	0%	0%	1%	11%	8%
	М	7%	12%	6%	10%	5%	13%	0%	0%	0%	0%	1%	4%		
MNR	F	7%	12%	5%	5%	3%	5%	0%	1%	0%	0%	1%	2%	20%	10%
	M	6%	9%	5%	8%	4%	8%	0%	0%	0%	0%	1%	4%		
NYCT	F	6%	16%	4%	5%	4%	8%	0%	0%	0%	0%	0%	2%	18%	7%
	M	7%	15%	4 <i>%</i> 5%	5%	8%	20%	0%	0%	0%	0%	1%	2%	10,5	,,,,



		Bla	icks	Hisp	anics	Asi	ans	AI/	AN*	NHO	PI**	2+ R	laces	Wh	ites
Job Category	Gender	Est Avail	Actual %	Est Avail	Actual %	Est Avail	Actual %	Est Avail	Actual %	Est Avail	Actual %	Est Avail	Actual %	Est Avail	Actual %
Technicians															
B&T	F	10%	5%	3%	6%	0%	1%	0%	0%	0%	0%	1%	1%	2%	4%
	м	14%	10%	16%	21%	3%	4%	0%	0%	0%	0%	2%	1%		
BUS	F	5%	6%	10%	13%	0%	0%	0%	0%	0%	0%	0%	0%	35%	44%
	М	0%	0%	0%	0%	5%	6%	0%	0%	0%	0%	5%	6%		
ссс	F	0%	0%	0%	0%	0%	0%	0%	0%	0%	0%	0%	0%	0%	0%
	М	0%	0%	0%	0%	0%	0%	0%	0%	0%	0%	0%	0%		
HQ	F	3%	0%	2%	0%	0%	0%	0%	0%	0%	0%	1%	1%	6%	3%
	м	7%	9%	11%	7%	3%	5%	0%	0%	0%	0%	1%	0%		
LIRR	F	3%	8%	3%	0%	2%	0%	0%	0%	0%	0%	0%	0%	6%	0%
	М	10%	8%	9%	15%	8%	8%	0%	8%	0%	0%	0%	8%		
MNR	F	2%	4%	1%	2%	1%	0%	0%	0%	0%	0%	0%	2%	3%	3%
	M	14%	18%	9%	7%	2%	6%	1%	0%	0%	0%	3%	4%		
NYCT	F	4%	23%	3%	5%	3%	2%	0%	0%	0%	0%	0%	1%	13%	7%
	M	10%	20%	6%	6%	9%	12%	0%	0%	0%	0%	1%	5%	13/8	170



		Bla	icks	Hisp	anics	Asi	ans	AI/	AN*	NHO	PI**	2+ R	laces	Wh	ites
Job Category	Gender	Est Avail	Actual %	Est Avail	Actual %	Est Avail	Actual %	Est Avail	Actual %	Est Avail	Actual %	Est Avail	Actual %	Est Avail	Actual %
Protective Services															
B&T	F	10%	13%	4%	3%	0%	0%	0%	0%	0%	0%	0%	1%	4%	2%
	М	12%	19%	15%	21%	3%	4%	0%	0%	0%	0%	1%	3%		
BUS	F	0%	0%	13%	17%	0%	0%	0%	0%	0%	0%	0%	0%	13%	17%
	М	40%	50%	0%	17%	0%	0%	0%	0%	0%	0%	13%	0%		
ссс	F	0%	0%	0%	0%	0%	0%	0%	0%	0%	0%	0%	0%	0%	0%
	М	0%	0%	0%	0%	0%	0%	0%	0%	0%	0%	0%	0%		
НQ	F	3%	3%	2%	4%	0%	0%	0%	0%	0%	0%	0%	1%	7%	6%
	М	7%	10%	8%	16%	2%	4%	0%	0%	0%	0%	1%	2%		
LIRR	F	0%	0%	0%	0%	0%	0%	0%	0%	0%	0%	0%	0%	0%	0%
	М	0%	0%	0%	0%	0%	0%	0%	0%	0%	0%	0%	0%		
MNR	F	0%	0%	0%	0%	0%	0%	0%	0%	0%	0%	0%	0%	0%	0%
	М	0%	0%	0%	0%	0%	0%	0%	0%	0%	0%	0%	0%		
NYCT	F	9%	16%	3%	3%	1%	0%	0%	0%	0%	0%	0%	1%	3%	2%
	М	27%	35%	15%	17%	4%	6%	0%	0%	0%	0%	0%	2%		



		Bla	icks	Hisp	anics	Asi	ans	AI/	'AN*	NНО	PI**	2+ R	laces	Wh	ites
Job Category	Gender	Est Avail	Actual %	Est Avail	Actual %	Est Avail	Actual %	Est Avail	Actual %	Est Avail	Actual %	Est Avail	Actual %	Est Avail	Actual %
Para-Professionals															
B&T	F	0%	0%	0%	0%	0%	0%	0%	0%	0%	0%	0%	0%	0%	0%
	М	0%	0%	0%	0%	0%	0%	0%	0%	0%	0%	0%	0%		
BUS	F	0%	0%	0%	0%	0%	0%	0%	0%	0%	0%	0%	0%	0%	0%
	м	0%	0%	0%	0%	0%	0%	0%	0%	0%	0%	0%	0%		
ССС	F	0%	0%	0%	0%	0%	0%	0%	0%	0%	0%	0%	0%	0%	0%
	м	0%	0%	0%	0%	0%	0%	0%	0%	0%	0%	0%	0%		
HQ	F	0%	0%	0%	0%	0%	0%	0%	0%	0%	0%	0%	0%	0%	0%
	м	0%	0%	0%	0%	0%	0%	0%	0%	0%	0%	0%	0%		
LIRR	F	0%	0%	0%	0%	0%	0%	0%	0%	0%	0%	0%	0%	0%	0%
	М	0%	0%	0%	0%	0%	0%	0%	0%	0%	0%	0%	0%		
MNR	F	12%	14%	12%	7%	4%	7%	0%	0%	0%	0%	1%	0%	41%	21%
	м	2%	0%	2%	0%	1%	0%	0%	0%	0%	0%	0%	7%		
NYCT	F	10%	33%	10%	16%	4%	5%	0%	0%	0%	0%	1%	4%	31%	4%
	М	4%	20%	3%	5%	2%	4%	0%	0%	0%	0%	0%	2%		



		Blac	ks	Hisp	anics	Asi	ans	AI/	'AN*	NHO	PI**	2+ R	laces	Wh	ites
Job Category	Gender	Est Avail	Actual %	Est Avail	Actual %	Est Avail	Actual %	Est Avail	Actual %	Est Avail	Actual %	Est Avail	Actual %	Est Avail	Actual %
Administrative Support															<u> </u>
B&T	F	14%	67%	14%	8%	5%	4%	0%	0%	0%	0%	1%	0%	35%	4%
	М	3%	0%	3%	0%	2%	4%	0%	0%	0%	0%	0%	0%		
BUS	F	13%	16%	9%	8%	2%	2%	0%	0%	0%	0%	2%	3%	14%	3%
	М	11%	19%	4%	3%	6%	13%	1%	0%	0%	0%	5%	9%		
ссс	F	12%	11%	12%	33%	3%	0%	0%	0%	0%	0%	1%	11%	26%	0%
	М	1%	11%	1%	11%	1%	0%	0%	0%	0%	0%	0%	0%		
нд	F	11%	33%	11%	9%	4%	4%	0%	0%	0%	0%	1%	6%	41%	20%
	М	2%	11%	2%	6%	1%	3%	1%	0%	0%	0%	0%	0%		
LIRR	F	14%	20%	8%	6%	3%	2%	0%	0%	0%	0%	1%	2%	20%	21%
	м	6%	10%	4%	4%	2%	1%	0%	0%	0%	0%	1%	2%		
MNR	F	10%	21%	6%	7%	2%	1%	0%	0%	0%	0%	1%	2%	15%	9%
	M	11%	14%	7%	8%	2%	1%	0%	0%	0%	0%	2%	4%	-0/3	
NYCT	F	14%	32%	15%	6%	6%	3%	0%	0%	0%	0%	0%	1%	17%	2%
	M	7%	22%	9%	9%	4%	15%	0%	0%	0%	0%	0%	1%	1770	270



		Bla	icks	Hisp	anics	Asi	ans	AI/	'AN*	NНО	PI**	2+ F	laces	Wh	nites
Job Category	Gender	Est Avail	Actual %	Est Avail	Actual %	Est Avail	Actual %	Est Avail	Actual %	Est Avail	Actual %	Est Avail	Actual %	Est Avail	Actual %
Skilled Craft															<u> </u>
B&T	F	0%	0%	0%	0%	0%	0%	0%	0%	0%	0%	0%	0%	0%	0%
	М	0%	0%	0%	0%	0%	0%	0%	0%	0%	0%	0%	0%		
BUS	F	1%	0%	1%	0%	0%	0%	0%	0%	0%	0%	0%	0%	1%	0%
	М	23%	34%	13%	15%	9%	12%	0%	0%	1%	1%	4%	7%		
ссс	F	0%	0%	0%	0%	0%	0%	0%	0%	0%	0%	0%	0%	0%	0%
	М	0%	0%	0%	0%	0%	0%	0%	0%	0%	0%	0%	0%		
НQ	F	0%	0%	0%	0%	0%	0%	0%	0%	0%	0%	0%	0%	0%	0%
	м	0%	0%	0%	0%	0%	0%	0%	0%	0%	0%	0%	0%		
LIRR	F	5%	3%	2%	1%	0%	0%	0%	0%	0%	0%	0%	0%	5%	5%
	М	13%	13%	10%	10%	4%	3%	0%	0%	1%	0%	3%	3%		
MNR	F	1%	1%	1%	0%	0%	0%	0%	0%	0%	0%	0%	0%	2%	1%
	M	13%	16%	10%	10%	2%	1%	0%	1%	0%	0%	2%	4%		
NYCT	F	6%	4%	3%	1%	2%	0%	0%	0%	0%	0%	0%	0%	8%	0%
	M	16%	34%	12%	13%	7%	15%	0%	0%	0%	0%	1%	3%		



		Bla	icks	Hisp	anics	Asi	ans	AI/	AN*	NHO	PI**	2+ F	laces	Wh	ites
Job Category	Gender	Est Avail	Actual %	Est Avail	Actual %	Est Avail	Actual %	Est Avail	Actual %	Est Avail	Actual %	Est Avail	Actual %	Est Avail	Actual %
Service Maintenance															
B&T	F	2%	1%	4%	2%	1%	0%	0%	0%	0%	0%	0%	0%	2%	1%
	М	15	21%	18%	14%	4%	4%	0%	1%	0%	0%	2%	4%		
BUS	F	7%	8%	5%	3%	0%	0%	0%	0%	0%	0%	0%	0%	6%	1%
	М	26%	43%	16%	20%	4%	7%	0%	0%	0%	0%	1%	3%		
ссс	F	0%	0%	0%	0%	0%	0%	0%	0%	0%	0%	0%	0%	0%	0%
	М	0%	0%	0%	0%	0%	0%	0%	0%	0%	0%	0%	0%		
НQ	F	0%	0%	0%	0%	0%	0%	0%	0%	0%	0%	0%	0%	0%	0%
	М	0%	0%	0%	0%	0%	0%	0%	0%	0%	0%	0%	0%		
LIRR	F	7%	8%	5%	3%	1%	0%	0%	0%	0%	0%	0%	1%	6%	5%
	М	12%	20%	15%	12%	2%	2%	0%	0%	0%	0%	2%	3%		
MNR	F	4%	8%	6%	3%	1%	0%	0%	0%	0%	0%	0%	1%	4%	7%
	М	15%	17%	21%	10%	2%	2%	0%	0%	0%	0%	1%	3%		
NYCT	F	5%	16%	8%	4%	2%	0%	0%	0%	0%	0%	0%	0%	6%	1%
	М	14%	40%	23%	19%	4%	6%	0%	0%	0%	0%	0%	2%		



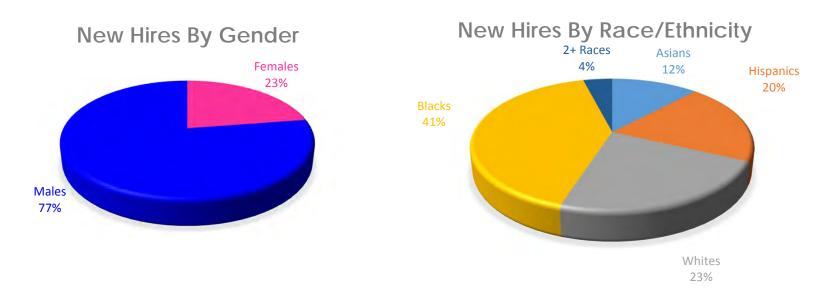
Metropolitan Transportation Authority Department of Diversity and Civil Rights

MTA-Wide New Hires and Veterans Fourth Quarter 2019



February 26, 2020

MTA-Wide New Hires January 1, 2019 to Dec. 31, 2019

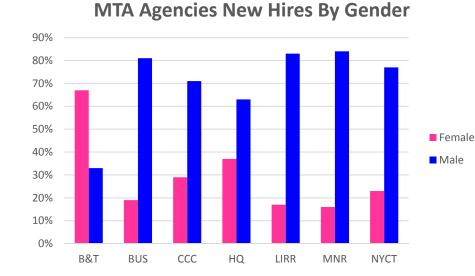


MTA hired **4,195** employees, including **139** veterans: **23%** of new hires were females and minorities comprised **77%**.

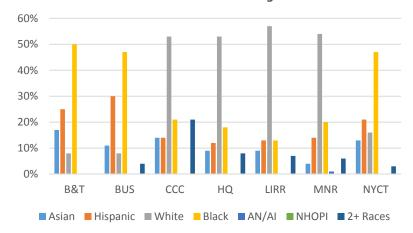
- Females were hired above their percentage of representation in the workforce.
- Minorities were hired above their percentage of representation in the workforce.



New Hires By Agency January 1, 2019 to Dec. 31, 2019



MTA Agencies New Hires By Race/Ethnicity



Agency	New Hires	Females	Minorities
B&T	12	67%	92%
BUS	364	19%	92%
CCC	14	29%	71%
HQ	159	37%	47%
LIRR	256	17%	43%
MNR	373	16%	46%
NYCT	3017	23%	84%



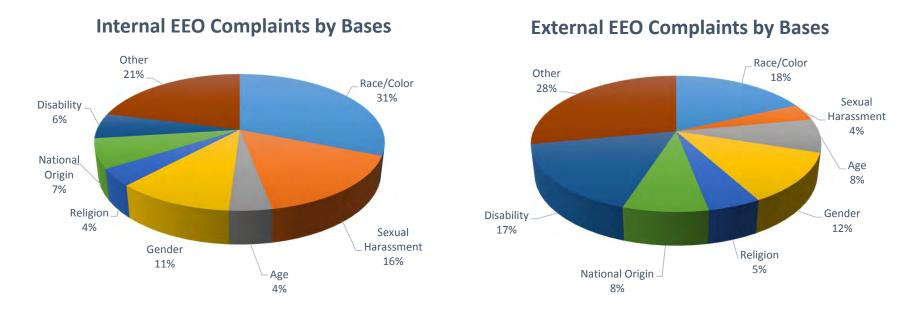
Metropolitan Transportation Authority Department of Diversity and Civil Rights

MTA-Wide Complaints and Lawsuits Fourth Quarter 2019



February 26, 2020

MTA-Wide EEO Internal/External Discrimination Complaints by Bases January 1, 2019 to December 31, 2019



MTA handled **455** EEO complaints, citing **895** separate bases, and **117** lawsuits.

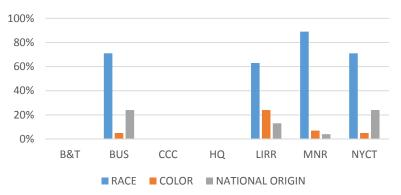
- **277** filed internal complaints.
- **178** filed external complaints.
- The most frequently cited bases internally and externally combined was race/color.

Note: Complaints can be filed alleging multiple bases.

MTA-Wide Title VI Complaints by Bases and Lawsuits January 1, 2019 to December 31, 2019



Title VI Complaints by Agency



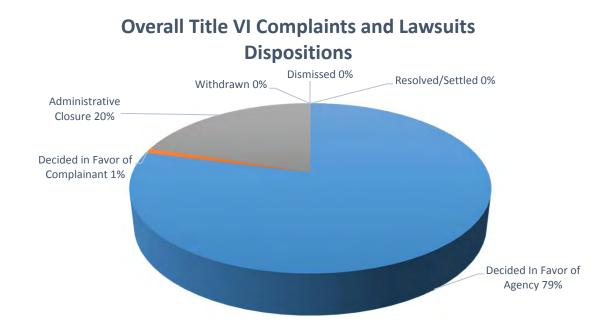
MTA handled a total of 345 Title VI complaints with 378 bases and 0 Title VI lawsuits.

					National
Agency	Complaints	Bases	Race	Color	Origin
BUS	117	125	71%	5%	24%
LIRR	27	38	63%	24%	13%
MNR	27	28	89%	7%	4%
NYCT	174	187	71%	5%	24%



Note: Complaints can be filed alleging multiple bases.

MTA-Wide Title VI Complaints and Lawsuits Dispositions January 1, 2019 to December 31, 2019



MTA disposed of 271 Title VI complaints and 0 Title VI lawsuits

- **79%** complaints decided in favor of the agency.
- □ 1% complaints decided in favor of the complainant.
- **20%** complaints were administrative closures.
- 0% complaints were dismissed.
- **0%** complaints were resolved/settled.



MTA-Wide EEO Complaints and Lawsuits Dispositions January 1, 2019 to December 31, 2019

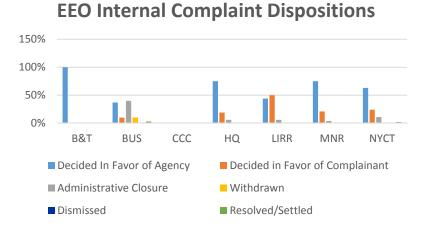


MTA disposed 212 EEO complaints and 20 EEO lawsuits.

- □ 61% complaints/lawsuits decided in favor of the agency.
- □ 16% complaints /lawsuits decided in favor of the complainant.
- 11% complaints/lawsuits were administrative closures.
- 2% complaints/lawsuits were withdrawn.
- 5% complaints/lawsuits were dismissed.
- **5%** complaints/lawsuits were resolved/settled.



MTA-Wide Internal/External EEO Complaints and Lawsuits Dispositions January 1, 2019 to December 31, 2019



EEO External Complaint and Lawsuits Dispositions 150% 100% 50% 0% B&T BUS CCC HQ LIRR MNR NYCT Decided In Favor of Agency Decided in Favor of Complainant Administrative Closure Withdrawn Dismissed Resolved/Settled

MTA

Metropolitan Transportation Authority Department of Diversity and Civil Rights

MTA Small Business Development Program Business Development Initiatives and MWDBE/SDVOB Results



February 26, 2020

Small Business Development Program

Mission Statement

To develop and grow emerging contractors through classes, on-the-job training and technical assistance on prime contracts with MTA Agencies, thereby creating a larger pool of diverse qualified contractors who can compete for, and complete MTA construction projects safely, timely and within budget.



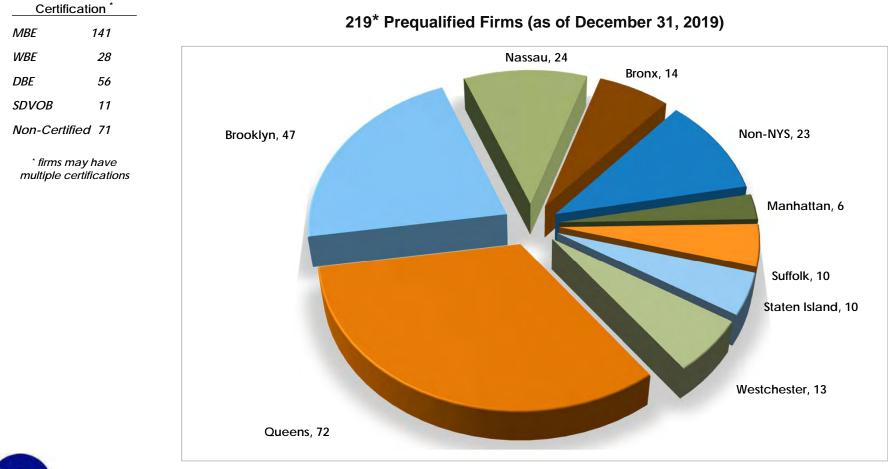
Elements of the SBDP

- Prime Contract Bid Opportunities up to \$3 million
- Business Management, Leadership and Technical Training
- Access to Working Capital and Surety Bonding
- Comprehensive business consulting services
- Experience working on MTA Projects up to \$3 million
- Fast-Track Payments 10 Business Days



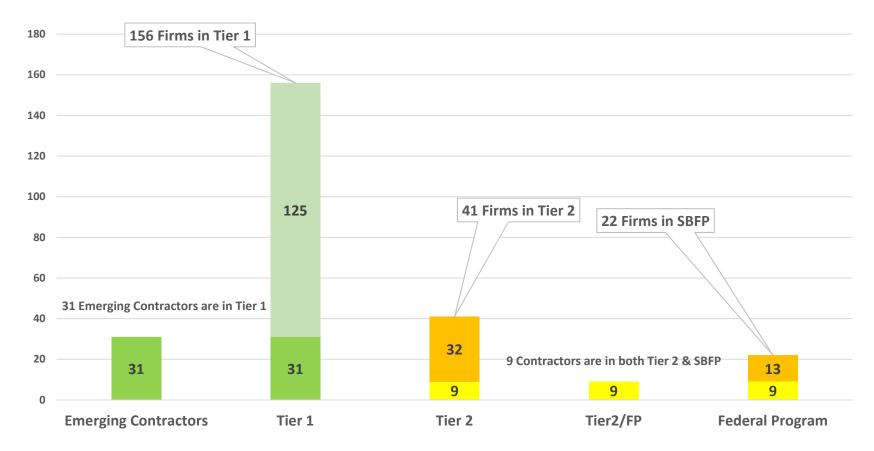
SBDP Represents NY Metro Region

Small Business Mentoring Program All Tiers





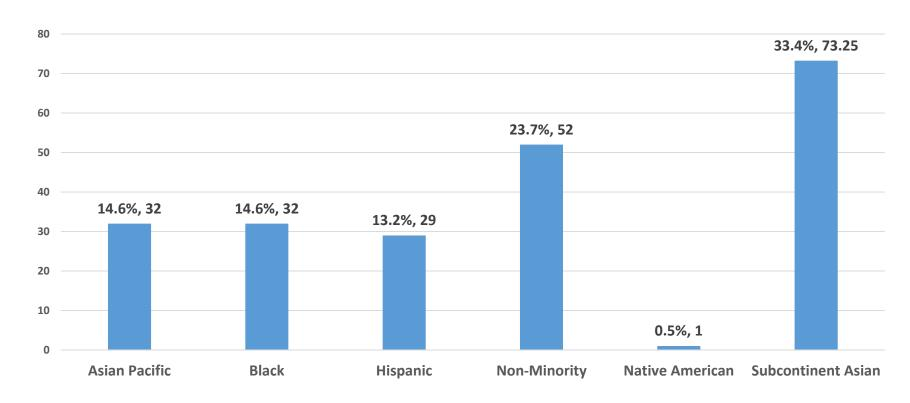
SBDP Tier Participants



as of December 31, 2019



SBDP Participants are Diverse

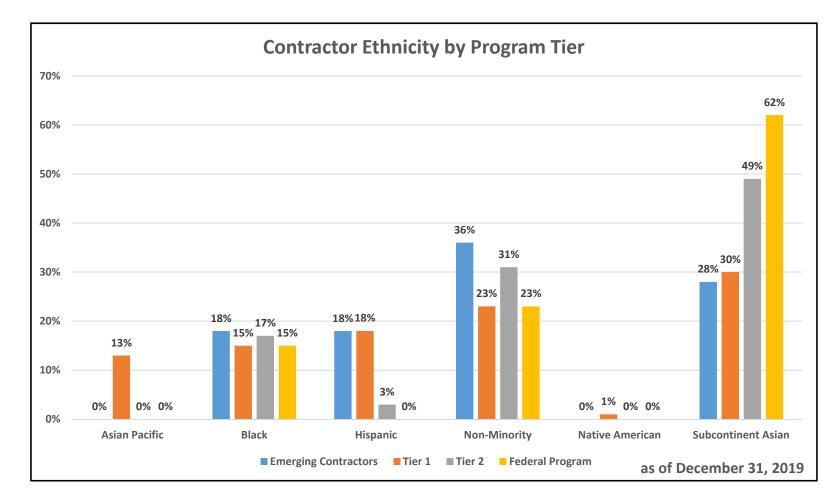


as of December 31, 2019



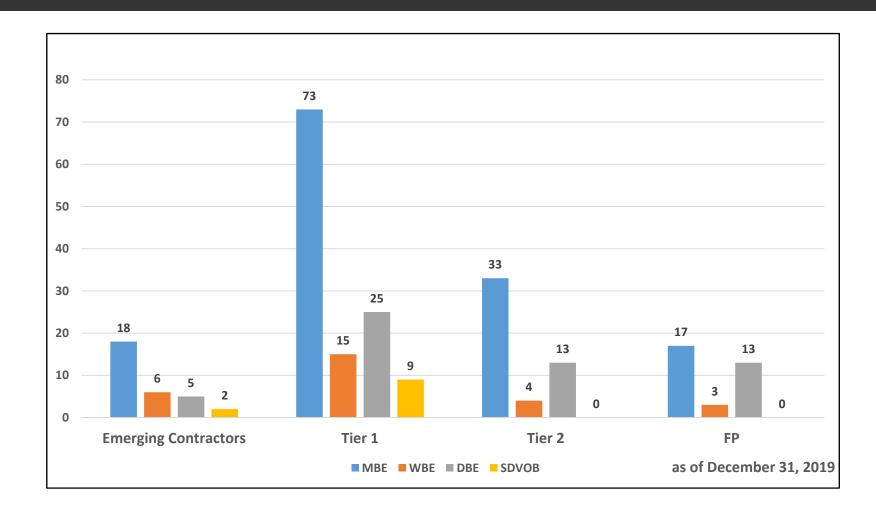


SBDP Tiers are also Diverse



M

SBDP Certifications



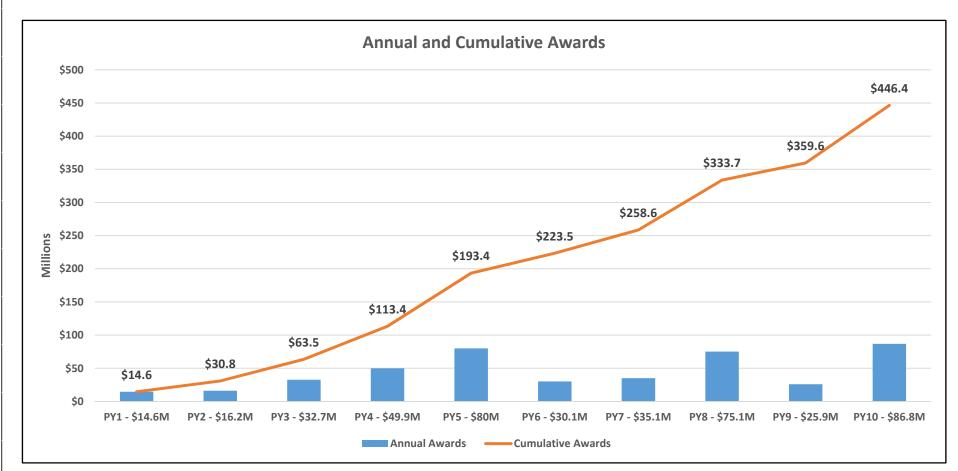


SBDP is Exceeding MWDBE Goals

- MTA MWBE SBMP Tier 1/Tier 2 Goal 30%
- MTA DBE Goal 18%
- MTA SDVOB Goal 6% (Initiated during Program Year 7)
- > Tier 1 MWBE Achievements
 - > 68% contracts awarded to NYS-certified MWBEs
 - 66% contract dollars awarded to NYS-certified MWBEs
- Tier 2 MWBE Achievements
 - > 88% contracts awarded to NYS-certified MWBEs
 - > 86% contracts dollars awarded to NYS-certified MWBEs
- Federal Program DBE Achievements
 - > 68% contracts awarded to DBEs
 - 65% contracts dollars awarded to DBEs
- SDVOB Achievements
 - > 1% contracts awarded to SDVOBs
- MTA
- 1% contract dollars awarded to SDVOBs

>

SBDP Prime Contract Opportunities

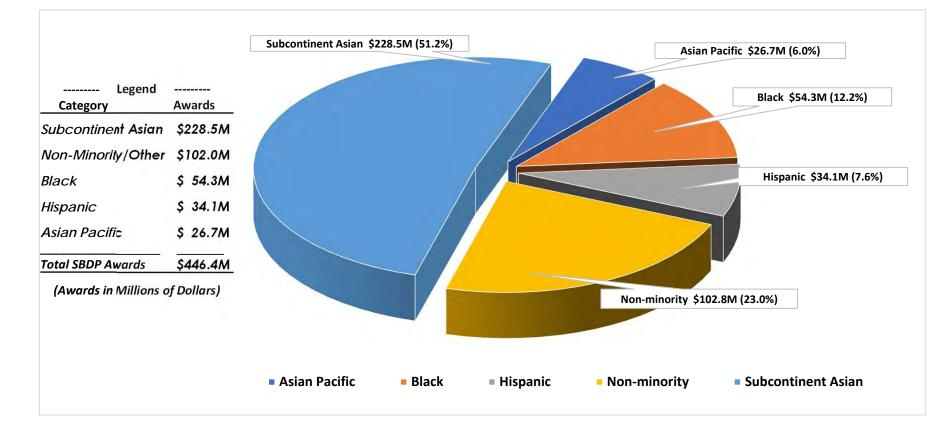




Program Year 1-10 awards through December 31, 2019

SBDP Contract Awards

Total SBDP Contract Awards by Ethnic Categories

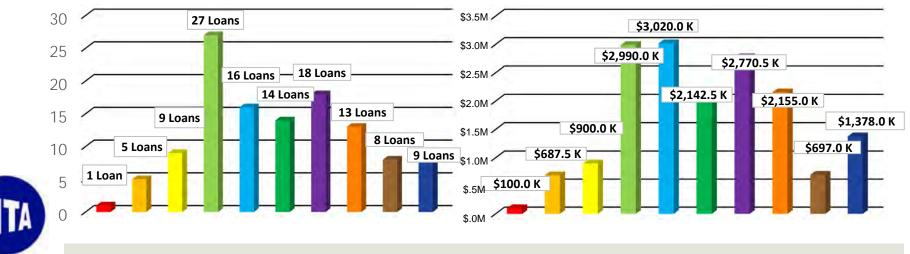


Contract Awards through December 31, 2019



SBDP Loan Program

Year 1	1 Loan	totaling	\$ 100,000	Maximum Loan Available:
Year 2	5 Loans	totaling	\$ 687,500	Tier 1 - up to \$150,000 SBFP and Tier 2 - up to \$900,000
Year 3	9 Loans	totaling	\$ 900,000	Loan values shown are through September 30, 2019
Year 4	27 Loans	totaling	\$2,990,000	
Year 5	16 Loans	totaling	\$3,020,000	
Year 6	14 Loans	totaling	\$2,142,500	
Year 7	18 Loans	totaling	\$2,770,500	
Year 8	13 Loans	totaling	\$2,155,000	
Year 9	8 Loans	totaling	\$ 697,000	Note: On January 1, 2019 the SBDP began reporting on a Calendar year
Year 10	9 Loans	totaling	\$1,378,000	instead of a Fiscal year. Year 9 now represents activity from
Total	120 Loans	Totals	\$16,840,500	August 1 st 2018 to December 31 st , 2018 Year 10 represents calendar year 2019.



SBDP Awards

➢ PY'10 − PY'19	SBMP-Tier 1	Awards total	\$176.1 Million
➢ PY'15 − PY'19	SBMP-Tier 2	Awards total	\$159.0 Million
➢ PY'13 − PY'19	SBFP	Awards total	\$111.3 Million



SBDP Facilitates Bonding and Growth

- Tier 2 and Federal Program contractors currently carry <u>\$210.0M</u> in single and <u>\$412.0M</u> in aggregate bonding capacities collectively. The SBMP Bond Assistance Program yielded \$36.0M single and \$53.0M aggregate.
- <u>1,029</u> bid opportunities in the Tier 2 and Federal Programs
- <u>142</u> contract awards
- Ongoing consultation with contractors to maximize bidding opportunities by increasing bonding capacity
- Engaging Tier 1 contractors 24-36 months before graduation to ensure access to bonding and eligibility for the Tier 2 and the Federal Program



TRAINING IS INTEGRAL TO SUCCESS

- Over 200 classroom training dates completed from July 2010 through December 2019
- Over 1,625 hours of classroom training provided from July 2010 through December 2019
- More than **700** firms have participated in the training since the inception of the program
 - Over 400 of these firms have applied to and prequalified into the SBMP
- All prequalified contractors complete a mandatory 14-session training program
- Over 50 course attendees are registered for the next training sessions
 - assisting them through the application and pre-qualification process
- Supplementary training opportunities in 2019
 - Leadership Institute <u>10 courses</u> to supplement mandatory training curriculum
 - Industry leaders presenting important topics including DBE Fraud, Marketing, PLAs, Strategic Business Development, Public Speaking & Presentation Skills



Training Classes Continue to Evolve

- Regular review and update of topics, materials and instructors
- New topics include Project Management and Strategic Business Development
- Mandatory training spans technical, organizational, and business operations
- Course topics include:
 - Doing Business with the MTA and Prime Contractors
 - Prevailing Wages / Project Management
 - Estimating and Bidding Strategies at the MTA
 - Project Scheduling at the MTA
 - Cash Flow and Financial Management
 - Safety and Quality Planning at the MTA
 - Requisition and Change Order Process
 - Business Communications
 - Marketing Your Business to the NY Construction Industry
 - Construction Law
 - > Developing a Profitable Business in the MTA Region
 - Surety Bonding, Access to Capital, and The CEO Toolkit
 - > Navigating MTA Contracts & MWDBE Compliance / Strategic Business Development
 - How to be a Prime Contractor





Assessments Plot a Course of Action

- Contractor Assessments lead to detailed Action Plans
- Identifying existing and future needs
- Creating SMART Plans with each contractor
 - ➢ Specific
 - > Measurable
 - > Agreed Upon
 - ➢ Realistic
 - Time-bound
 - <u>321</u> In-Person Assessments Completed
- <u>315</u> Action Plans Delivered
- Regular follow up with contractors on progress





Benefits Of The Program

- Uniform Set of Front End Bid Documents for All Agencies: NYCT, MNR, B&T, LIRR, MTA BUS, and MTA C&D
- Payments within <u>10 business days</u>
- Awards SBMP & SBFP within <u>22 business days</u>
- Closeouts SBMP & SBFP within <u>20 & 30 business days</u> respectively
- Change Orders within <u>15 business days</u>
- Submittals within <u>10 business days</u>



RFIs – within <u>5 business days</u>

Metropolitan Transportation Authority Department of Diversity and Civil Rights

M/W/DBE and SDVOB Contract Compliance

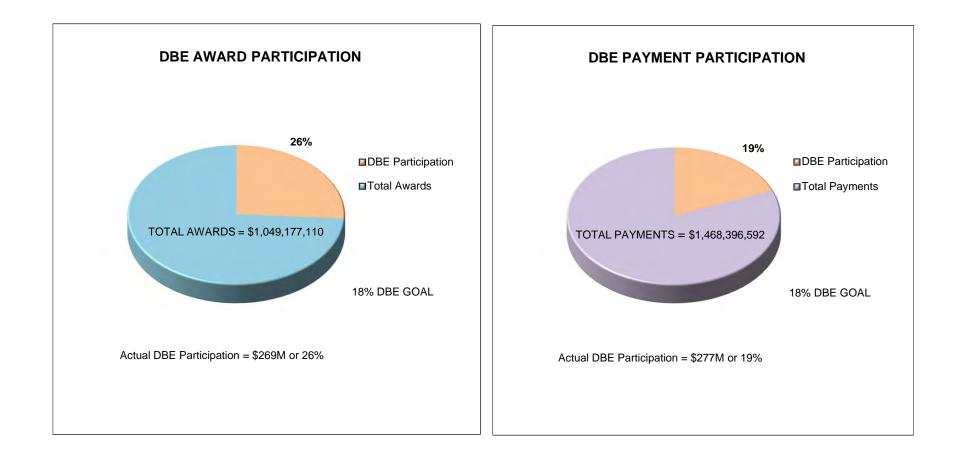


February 26, 2020

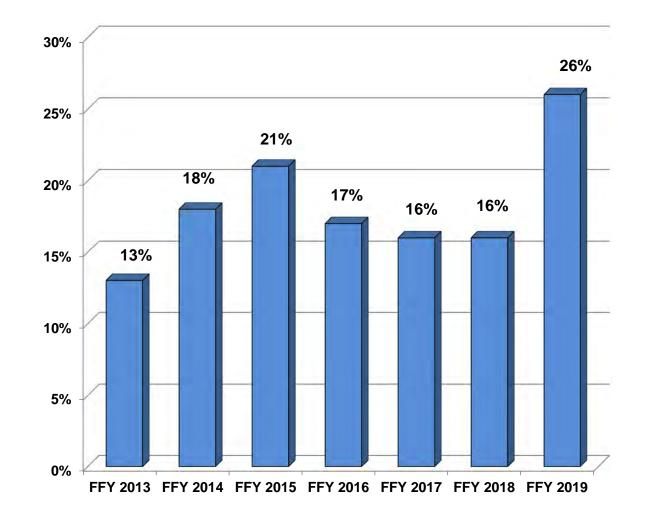
DBE Participation in Federally Funded Contracts Federal Fiscal Year 2019 (Reporting Period: October 1, 2018 to September 30, 2019)

- Each year, MTA reports to the Federal Transit Administration on a semi-annual basis DBE participation in federally funded contracts.
- Reports are submitted on June 1st -- covering October through March, and December 1st -- covering April through September. The December report also summarizes data for the entire Federal Fiscal Year ("FFY").
- Reports include DBE participation data on new awards and payments on ongoing, and completed contracts.
- For FFY 2019, MTA's DBE goal is 18%.
- During the FFY 2019, MTA awarded more than \$1 billion in the federally funded portion of contracts, with \$269 million (26%) being awarded to certified DBEs.
- During the FFY 2019, MTA paid prime contractors \$1.5 billion, with payments to certified DBEs totaling \$277 million (19%).
- On contracts closed during the FFY 2019, MTA achieved 15% DBE participation.

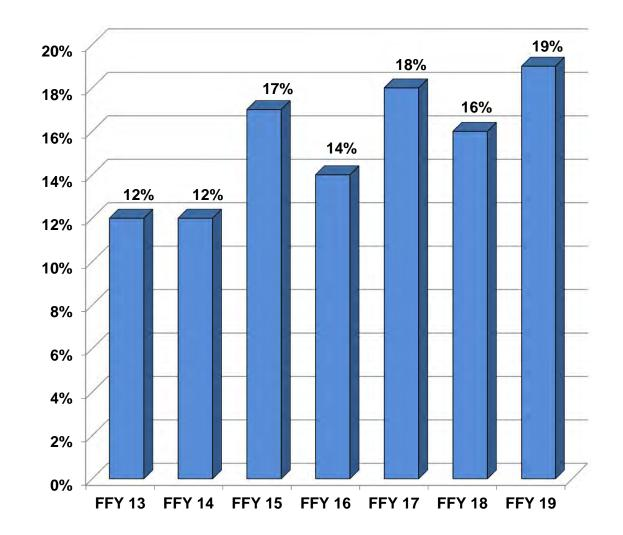
FEDERALLY-FUNDED CONTRACTS DBE CONTRACT ACTIVITY FEDERAL FISCAL YEAR 2019 (OCTOBER 2018-SEPTEMBER 2019)



DBE CONTRACT AWARDS October 2013 - September 2019



DBE CONTRACT PAYMENTS October 2013 - September 2019



FEDERALLY-FUNDED CONTRACTS DBE CONTRACT ACTIVITY FEDERAL FISCAL YEAR 2019 (OCTOBER 2018-SEPTEMBER 2019)

AWA	RDS*
-----	------

	PRIME AWARDS		DBE PARTICIPATION				
CONTRACT AWARDS	Number of Contracts Award Amount		Number of DBE Contracts	DBE Award Amount	% To Agency Total	OVERALL FTA GOAL	
1st SEMI-ANNUAL REPORT	373	\$711,544,404	175	\$174,150,552	24%	18%	
October 2018- March 2019							
2nd SEMI-ANNUAL REPORT	464	\$337,632,706	99	\$94,734,940	28%	18%	
April 2019- September 2019							
TOTAL	837**	\$1,049,177,110	274	\$268,885,492	26%	18%	

PAYMENTS*

	PAYMENTS TO PRIMES		DBE PARTICIPATION				
CONTRACT PAYMENTS	Number of Contracts		Number of DBEDBE PaymentSubcontractsAmount		% To Agency Total	OVERALL FTA GOAL	
1st SEMI-ANNUAL REPORT	657	\$585,946,042	236	\$131,912,566	23%	18%	
October 2018- March 2019							
2nd SEMI-ANNUAL REPORT	709	\$882,450,550	242	\$145,485,194	16%	18%	
April 2019- September 2019							
TOTAL	1,366	\$1,468,396,592	478	\$277,397,760	19%	18%	

*Dollar amounts represent the federally-funded portion of contracts.

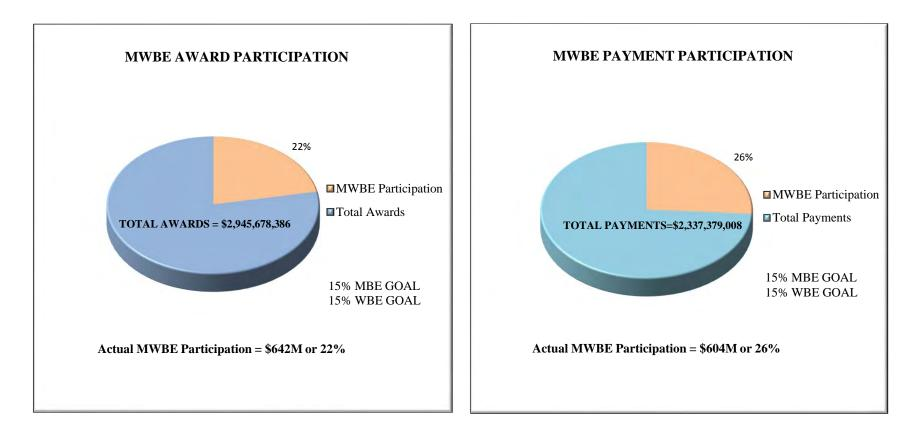
**This figure includes contracts for which no DBE goals were assigned.

MWBE Participation in State Funded Contracts New York State Fiscal Year 2019-2020*

- Each year, MTA reports to the Empire State Development Corporation on a quarterly basis MWBE participation on state funded contracts.
- Reports are submitted 15 days after the end of each quarter, on January 15, April 15, July 15, and October 15.
- Reports include data on contracts with goals and MWBE contract payments.
- MTA established an overall MWBE goal of 30% for New York State fiscal year 2019-2020, starting April 1, 2019.
- From April 1, 2019 to December 31, 2019, MTA awarded \$2.9 billion in New York State funded contracts, with \$642 million (22%) awarded to certified MWBEs.
- From April 1, 2019 to December 31, 2019, MTA paid \$2.3 billion on prime contracts with \$604 million (26%), paid to MWBEs.

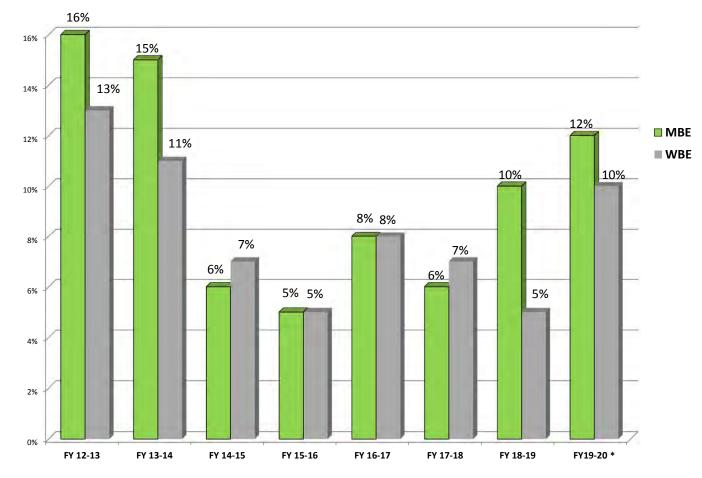
*The State Fiscal Year runs from April 1st through March 31st.

MWBE CONTRACT ACTIVITY NEW YORK STATE FISCAL YEAR 2019-2020 (APRIL 2019-DECEMBER 2019)*



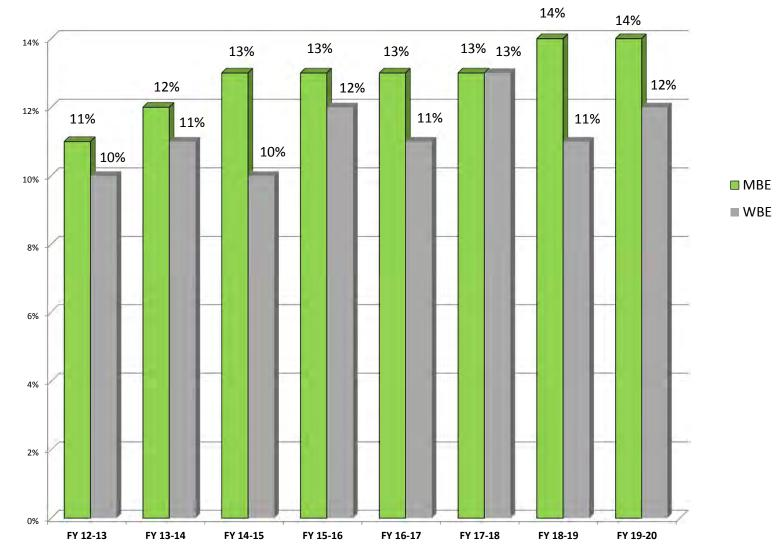
* FY 2019-2020, First three quarters (April 2019 to December 2019).

NYS MWBE AWARDS APRIL 2012 - DECEMBER 2019



* FY 2019-2020, first three quarters (April 2019 to December 2019).

NYS MWBE PAYMENTS APRIL 2012- DECEMBER 2019



^{*} FY 2019-2020, first three quarters (April 2019 to December 2019).

NYS CONTRACTS MWBE CONTRACT ACTIVITY APRIL 1, 2019 - DECEMBER 31, 2019

AWARDS

	PRIM	PRIME AWARDS		MWBE AWARDS			
CONTRACT AWARDS	Number of Contracts Award Amount		Number of MWBEMWBE Award AmountSubcontractsAmount		MWBE %	NYS Goal	
FIRST QUARTER	17,899	\$743,716,516	1,352	\$108,290,177	15%	30%	
APR 2019-JUN 2019							
SECOND QUARTER	18,183	\$578,614,101	1,395	\$74,530,383	13%	30%	
JUL 2019-SEP 2019							
THIRD QUARTER	18,017	\$1,623,347,769	1,487	\$459,554,375	28%	30%	
OCT 2019-DEC 2019							
TOTAL	54,099	\$2,945,678,386	4,234	\$642,374,935	22%	30%	

PAYMENTS

	PAYMENTS TO PRIMES		MWBE PARTICIPATION			
CONTRACT PAYMENTS	Number of Contracts	Payment Amount	Number of MWBE Contracts	MWBE Payment Amount	MWBE %	NYS Goal
FIRST QUARTER	4,933	\$724,144,857	3,726	\$200,243,446	28%	30%
APR 2019-JUN 2019						
SECOND QUARTER	2,686	\$849,215,754	3,295	\$203,837,904	24%	30%
JUL 2019-SEP 2019						
THIRD QUARTER	2,434	\$764,018,397	3,249	\$199,452,194	26%	30%
OCT 2019-DEC 2019						
TOTAL	10,053	\$2,337,379,008	10,270	\$603,533,544	26%	30%

SDVOB Participation in State Funded Contracts New York State Fiscal Year 2019-2020 (Reporting Period: April 1, 2019 to December 31, 2019)

- Each year, MTA reports to the Office of General Services on a quarterly basis SDVOB participation on state funded contracts.
- Reports are submitted 30 days after the end of each quarter, on January 30, April 30, July 30, and October 30.
- Reports include data on contracts with SDVOB goals and payments made to SDVOBs.
- MTA established an overall SDVOB goal of 6% for State fiscal year 2019-2020, starting on April 1, 2019.
- From April 2019 to December 2019, MTA awarded approximately \$952 million with \$27 million (3%) awarded to SDVOBs.
- From April 2019 to December 2019, MTA paid approximately \$684 million on prime contracts with \$25 million (4%), paid to SDVOBs.

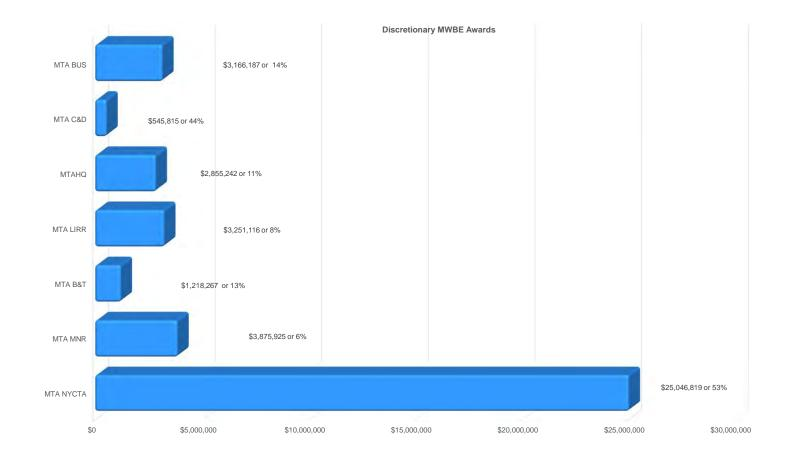
FY 2019-2020 SDVOB CONTRACT AWARDS APRIL 2019 - DECEMBER 2019

	Agency Awards	SDVOB Awards	SDVOB%
FIRST QUARTER	\$397,298,623	\$7,923,481	2%
APRIL 2019-JUNE 2019			
SECOND QUARTER	\$158,414,287	\$9,306,174	6%
JULY 2019-SEPTEMBER 2019			
THIRD QUARTER	\$396,480,160	\$10,474,273	3%
OCTOBER 2019-DECEMBER 2019			
FY 2019-2020 TOTAL	\$952,193,069	\$27,703,927	3%

FY 2019-2020 SDVOB CONTRACT PAYMENTS APRIL 2019 - DECEMBER 2019

	Agency Disbursements	SDVOB Disbursements	SDVOB%
FIRST QUARTER	\$189,282,720	\$5,690,663	3%
APRIL 2019-JUNE 2019			
SECOND QUARTER	\$298,807,900	\$13,354,979	4%
JULY 2019-SEPTEMBER 2019			
THIRD QUARTER	\$195,628,677	\$6,150,597	4%
OCTOBER 2019-DECEMBER 2019			
FY 2019-2020 TOTAL	\$683,719,297	\$25,196,240	4%

MTA ALL AGENCY DISCRETIONARY PROCUREMENTS REPORT* APRIL - DECEMBER 2019



*Discretionary procurements include purchases for goods, miscellaneous procurements, personal or miscellaneous services.

MTA ALL AGENCY DISCRETIONARY PROCUREMENT REPORT*

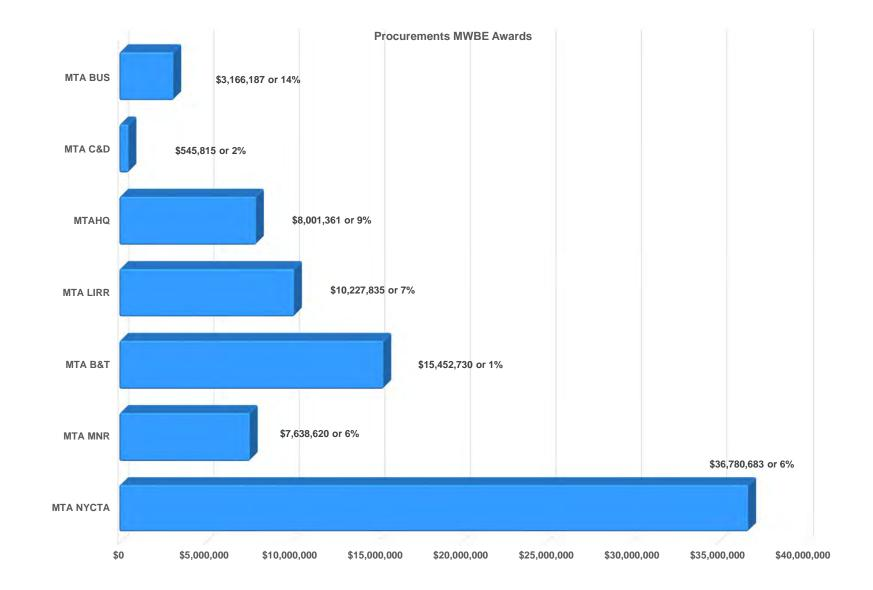
APRIL - DECEMBER 2019

Agency	Discretionary		MWBE Discretionary Award Percentages		SBC** Discretionary Awards	SBC** Discretionary Award Percentages	
MTA NYCTA	\$ 47,423,307	\$	25,046,819	53%	\$	4,350,156	9%
MTA MNR	\$ 62,797,385	\$	3,875,925	6%	\$	1,433,394	2%
MTA B&T	\$ 9,180,919	\$	1,218,267	13%	\$	-	0%
MTA LIRR	\$ 39,709,283	\$	3,251,116	8%	\$	874,110	2%
MTA HQ	\$ 25,940,589	\$	2,855,242	11%	\$	782,028	3%
MTA C&D	\$ 1,227,548	\$	545,815	44%	\$	515,134	42%
MTA BUS	\$ 23,102,553	\$	3,166,187	13.7%	\$	78,919	0.3%
Total	\$ 209,381,584	\$	39,959,371	19%	\$	8,033,742	4%

* Discretionary procurements include purchases for goods, miscellaneous procurements, personal or miscellaneous services.

**** Small Business Concerns**

MTA ALL AGENCY TOTAL PROCUREMENTS REPORT APRIL - DECEMBER 2019



MTA ALL AGENCY TOTAL PROCUREMENTS APRIL - DECEMBER 2019

Agency	То	Total Award Amount		MWBE Awards	MWBE	
MTA NYCTA	\$	654,738,181	\$	36,780,683	6%	
MTA MNR	\$	137,238,889	\$	7,638,620	6%	
MTA B&T	\$	1,042,675,797	\$	15,452,730	1%	
MTA LIRR	\$	139,165,751	\$	10,227,835	7%	
MTA HQ	\$	85,414,332	\$	8,001,361	9%	
MTA C&D	\$	25,715,975	\$	545,815	2%	
MTA BUS	\$	23,102,553	\$	3,166,187	14%	
Total	\$	2,108,051,476	\$	81,813,231	4%	

Metropolitan Transportation Authority Department of Diversity and Civil Rights

Discretionary A&E, Legal & IT

February 26, 2020



#	Agency	Contract Number	Project Name & Description	Primary Trades	County	Contract Amount	Notice of Award Date	Contractor	Contractor Certification
1	B&T	14073-2800-TBTA; Work Order #16	Soil Stabilization under the Queens Approach at the Bronx- Whitestone Bridge	As-Needed Construction Administration, Inspection and Support Services		\$ 57,110	1/23/19	MP Engineers, P.C.	MBE
2	B&T	4073-4700-TBTA; Work Order #14	Major Deegan On-Ramp Pavement Repairs at the Robert F. Kennedy Bridge	As-Needed Design and Construction Support Services		\$ 204,644	1/23/19	Siddiqui Engineering, P.C	MBE
3	B&T	14073-0200 TBTA Work -Order #12		As-Needed Construction Administration, Inspection and Support Services		\$ 261,842	7/1/19	K.S. Engineers	MBE
	B&T	14073-4700-TBTA; Work Order #19	As-Needed Construction Administration, Inspection and Support Services Concrete Repairs of Queens Approach Sub- Structure RFK Bridge Facility	As-Needed Construction Administration, Inspection and Support Services		\$ 498,980	11/26/19	K.S. Engineers	MBE
	B&T	14073-4400-TBTA; Work Order #20	CM services for QM-36 Ph 1 project	As-Needed Construction Administration, Inspection and Support Services		\$ 215,378	12/31/19	SA Engineering, LLC	MBE
				Grand Total:		\$ 1,237,954			

A/E Awards thru Discretionary Procurement January to December 2019

IT Discretionary

IT Discretionary Consulting Contract No. 14357 January - December 2019

Total Number of Awards 202

Value of Awards \$24 million

Value of Cumulative Awards \$88 million



MTA ALL AGENCY LEGAL FEES APRIL 2019 - DECEMBER 2019

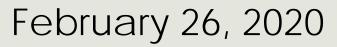


MTA ALL AGENCY LEGAL FEES PAID APRIL 2019 THROUGH DECEMBER 2019

AGENCY	ALL FEES PAID	MBE FEES PAID	Agency MBE PARTICIPATION	WBE FEES PAID	Agency WBE PARTICIPATION	MWBE FEES PAID	Agency MWBE PARTICIPATION
	7,221 2201 7,10			110212201740			
MTAHQ	\$12,277,293.97	\$1,307,086.41	10.6%	\$606,312	4.9%	\$1,913,398.26	15.6%
NYCTA	\$11,455,558.42	\$355,665.58	3.1%	\$2,031,157.36	17.7%	\$2,386,822.94	20.8%
MNR	\$2,017,149.17	\$224,690.65	11.1%	\$264,577.65	13.1%	\$489,268.30	24.3%
		· ,		· · · · · ·		· · · · · · · · · · · · · · · · · · ·	
LIRR	\$606,832.00	\$17,947.00	3.0%	\$116,237.00	19.2%	\$134,184.00	22.1%
B&T	\$1,709,921.60	\$163,561.93	9.6%	\$126,285.02	7.4%	\$289,846.95	17.0%
MTA C&D	\$1,627,783.86	\$87,143.40	5.4%	\$273,925.92	16.8%	\$361,069.32	22.2%
MTA BUS	\$3,403,415.74	\$271,221.20	8.0%	\$639,822.13	18.8%	\$911,043.33	26.8%
FMTAC	\$6,280,784.07	\$742,828.13	11.8%	\$440,868.46	7.0%	\$1,183,696.59	18.8%
TOTAL	\$39,378,738.83	\$3,170,144.30	8.1%	\$4,499,185.39	11.4%	\$7,669,329.69	19.5%

Metropolitan Transportation Authority Department of Diversity and Civil Rights

Status of Closed Contracts as of December 31, 2019





MTA Headquarters DDCR Update

Inactive Contracts - Status as of December 31, 2019

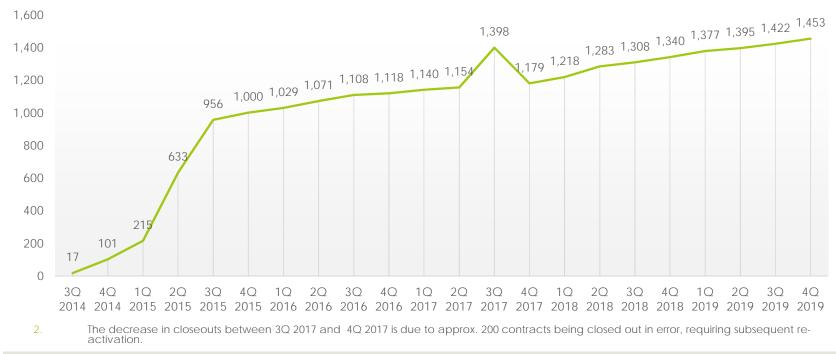
Inactive Contracts with Goals	#
1. Total Contracts Reviewed and Closed	1,158
2. Contracts Administratively Closed	29 5 ¹
Sub-Total	1,453 (95%)
3. Closeouts in Progress	42
4. Contracts Pending Agency Action	34
Total	1,529 (100%)



1. Contracts administratively closed because of the age of the contract (beyond the established seven-year record retention period).

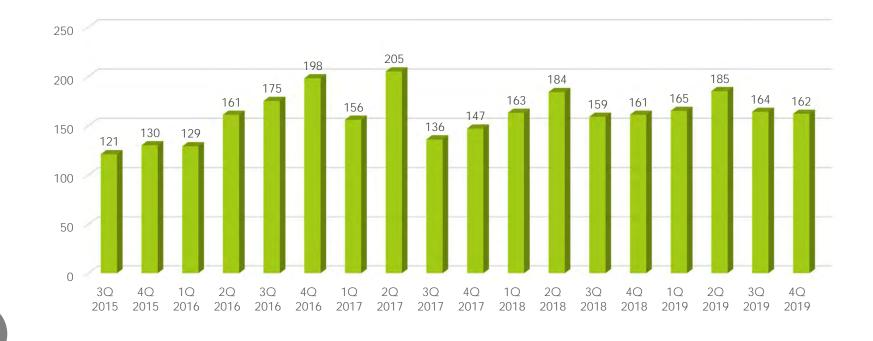
MTA Headquarters DDCR Update

DDCR Contract Closeout Progression 3Q 2014 through 4Q 2019²



MTA Headquarters DDCR Update

DDCR Project Site Visits: 3Q 2015 – 4Q 2019 Total Site Visits Performed = 2,901



Master Page # 123 of 131 - Diversity Committee Meeting 2/26/2020

Metropolitan Transportation Authority Department of Diversity and Civil Rights

M/WBE, DBE, and SDVOB Participation on Capital Projects

February 26, 2020



MWDBE and SDVOB Participation on MTA Capital Projects with Goals*

Federal Participation Goal: 18%

(Federal Fiscal Year 2019 (October 2018 to September 2019))

- Total Awards: \$465M
- Total DBE Awards: \$95M (20%)

New York State MBE Participation Goal: 15%

(First Three Quarters NYS Fiscal Year 2019-2020 (April 2019 to December 2019))

- Total Awards: \$896M
- Total MBE Awards: \$181M (20%)

- Total Payments: \$803M
- Total DBE Payments: \$158M (20%)
- Total Payments: \$1.07B
- Total MBE Payments: \$112M (10%)

New York State WBE Participation Goal: 15%

(First Three Quarters NYS Fiscal Year 2019-2020 (April 2019 to December 2019))

- Total Awards: \$896M
- Total WBE Awards: \$137M (15%)

- Total Payments: \$1.07B
- Total WBE Payments: \$106M (10%)

■ Service Disabled Veteran-Owned Business Participation Goal: 6%

(First Three Quarters NYS Fiscal Year 2019-2020 (April 2019 to December 2019))

- Total Awards: \$382M
- Total SDVOB Awards \$16M (4%)

- Total Payments: \$622M
- Total SDVOB Payments: \$2M (.24%)

*Report is based on original contract amount provided by MTA Agencies for third-party design and construction contracts (excluding rolling stock and signals).



Metropolitan Transportation Authority Department of Diversity and Civil Rights

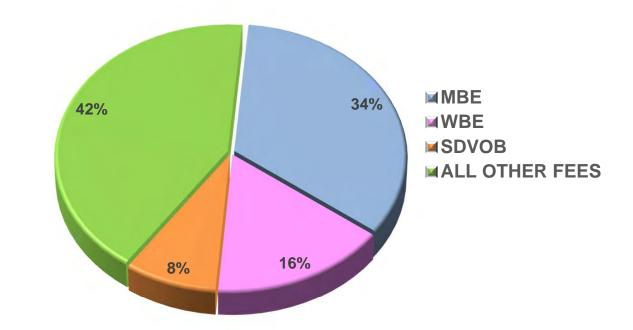
Financial Services

February 26, 2020





MTA All Agency Underwriter Fees April - December 2019



Actual WBE Participation = \$157,286 or 16% Actual MBE Participation = \$331,278 or 34% Actual SDVOB Participation = \$82,160 or 8% All Other Underwriting Fees = \$408,497 or 42% Total Underwriting Fees = \$979,223



Metropolitan Transportation Authority Department of Diversity and Civil Rights

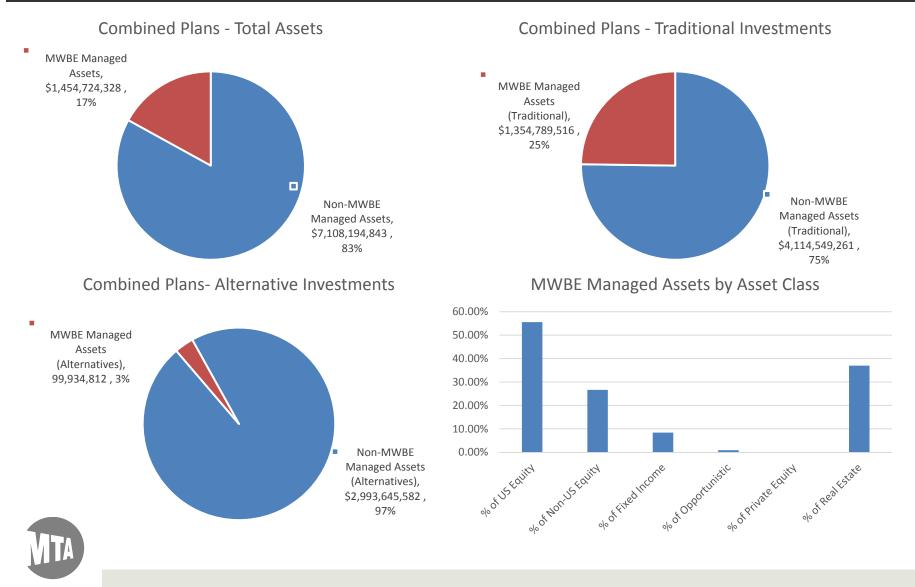
Asset Fund Managers

February 26, 2020



MTA Sponsored Plans – MWBE Participation

As of December 31, 2019

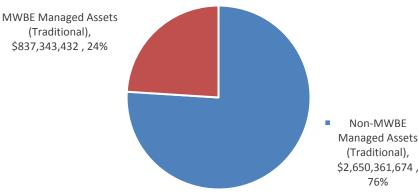


MTA Sponsored Plans – MWBE Participation As of December 31, 2019

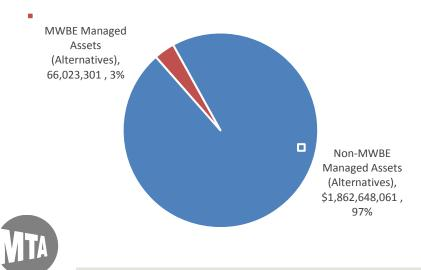


MTA Defined Benefit - Traditional Investments

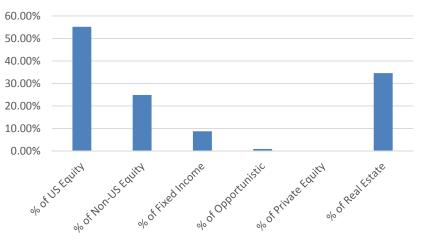




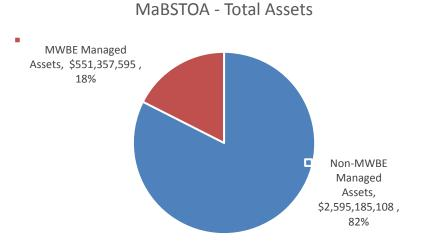
MTA Defined Benefit - Alternative Investments



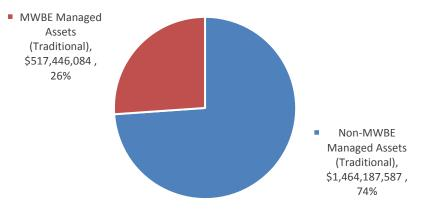
MWBE Managed Assets by Asset Class



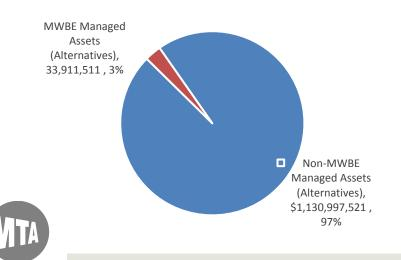
MTA Sponsored Plans – MWBE Participation As of December 31, 2019



MaBSTOA - Traditional Investments



MaBSTOA - Alternative Investments



MWBE Managed Assets by Asset Class

